



Little Rock Police Department NORTHWEST DIVISION



4th Quarter 2022 Neighborhood Meeting



Major Jordan Neufer
Division Commander



Agenda

- Overview
- Division Personnel / Equipment
- Quarterly Crime Stats
- Comments
- Questions

Division Organization

Assistant Chief
Michael Miller



Major Jordan Neuffer



0700 – 1500

Sector 6

(70, 73)

Lieutenant
Michael Terry



1500 – 2300

Sector 4

(61, 63, 72)

Lieutenant
Michael Ford



2300 – 0700

Sector 5

(60, 62, 71)

Lieutenant
Brian Grigsby



Special Assignment Unit



Major
Jordan Neuffer



Lieutenant
Aaron Simon



Sergeant
Damon Whitener



Personnel/Vehicles



0700 - 1500 WATCH		SEC 6 LT TERRY, MICHAEL		16358 FRI - SAT		21		MAJOR NEUFER, JORDAN	
SECTOR 4		SECTOR 5		SECTOR 6		AS OF:		17-Jan-23	
DAYS OFF		FRI - SAT		SUN - MON		TUE - WED			
		7		8		6			
SGT	GODWIN, ADAM	16697	PHILLIPS, CHRIS	19127	CROSON, RON	16693	Major (1)		1
								Lieutenants (4)	
1500 - 2300 WATCH		SEC 4 LT FORD, MICHAEL		22667 TUE - WED		24		Sergeants (10)	
SECTOR 6		SECTOR 5		SECTOR 4		Sergeants (10)		10	
DAYS OFF		FRI - SAT		SUN - MON		TUE - WED			
		6		9		9		Detectives (7)	
SGT	TOBLER, JACOB	31050	THOMAS, HANNAN	35113	CUNNINGS, RYAN	35084	CRU (5)		1
								Regular Patrol Officers (87)	
2300 - 0700 WATCH		SEC 5 LT GRIGSBY, BRIAN		19538 SUN - MON		20		Total Sworn (114)	
SECTOR 4		SECTOR 5		SECTOR 6		Total Sworn (114)		87	
DAYS OFF		FRI - SAT		SUN - MON		TUE - WED			
		6		6		8			
SGT	THREADGILL, DERRICK	27113	MILLER, BRYANT	32773	PHILLIPS, JAMES	34295	Marked Vehicles Patrol - 26		
								Marked Vehicles Sergeant - 3	
SPECIAL ASSIGNMENT SECTION		LT SIMON, AARON		25296 SAT - SUN		7		Unmarked Vehicles DO - 9	
CIVILIANS		DETECTIVE UNIT		CRU		Unmarked Vehicles Admin - 4		Marked Vehicles TSO - 2	
DAYS OFF		SAT - SUN		SAT - SUN		SAT - SUN		Specialty Vehicles - 1	
		5		6		1			
SGT			WHITENER, DAMON	21346					

The Northwest Division is authorized **87** regular patrol officers. The Division currently has **65** regular patrol officers assigned. We are operating at **75%** of our regular patrol officer strength. Of the **65** officers, **12%** are on probation with **less than 2 years experience**.

Northwest

Pop - Pending
Area - 46 Sq Mi / 37%
YTD Crime Percentage - 40%



Little Rock

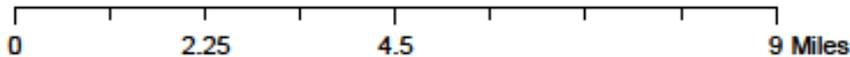
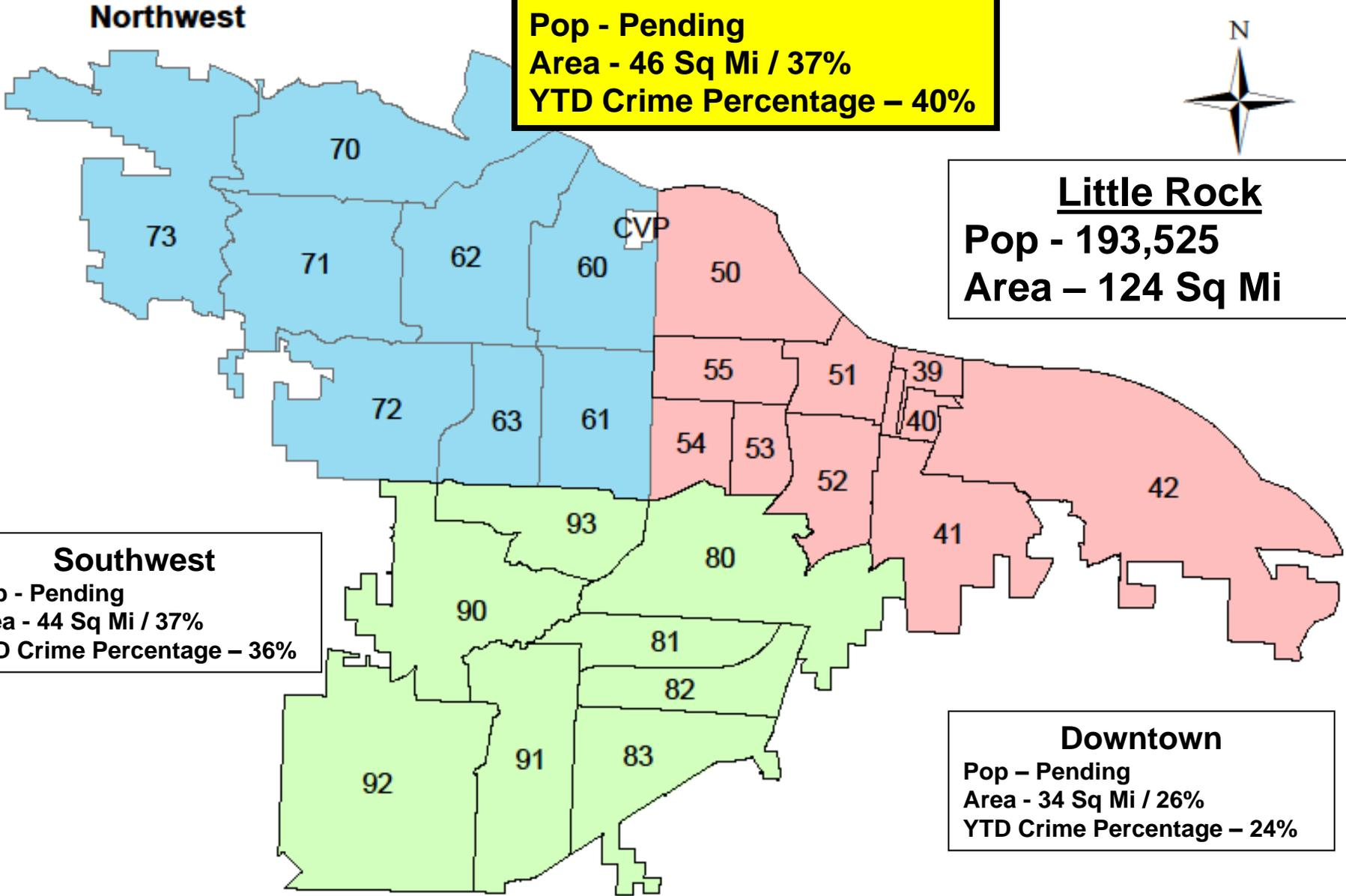
Pop - 193,525
Area - 124 Sq Mi

Southwest

Pop - Pending
Area - 44 Sq Mi / 37%
YTD Crime Percentage - 36%

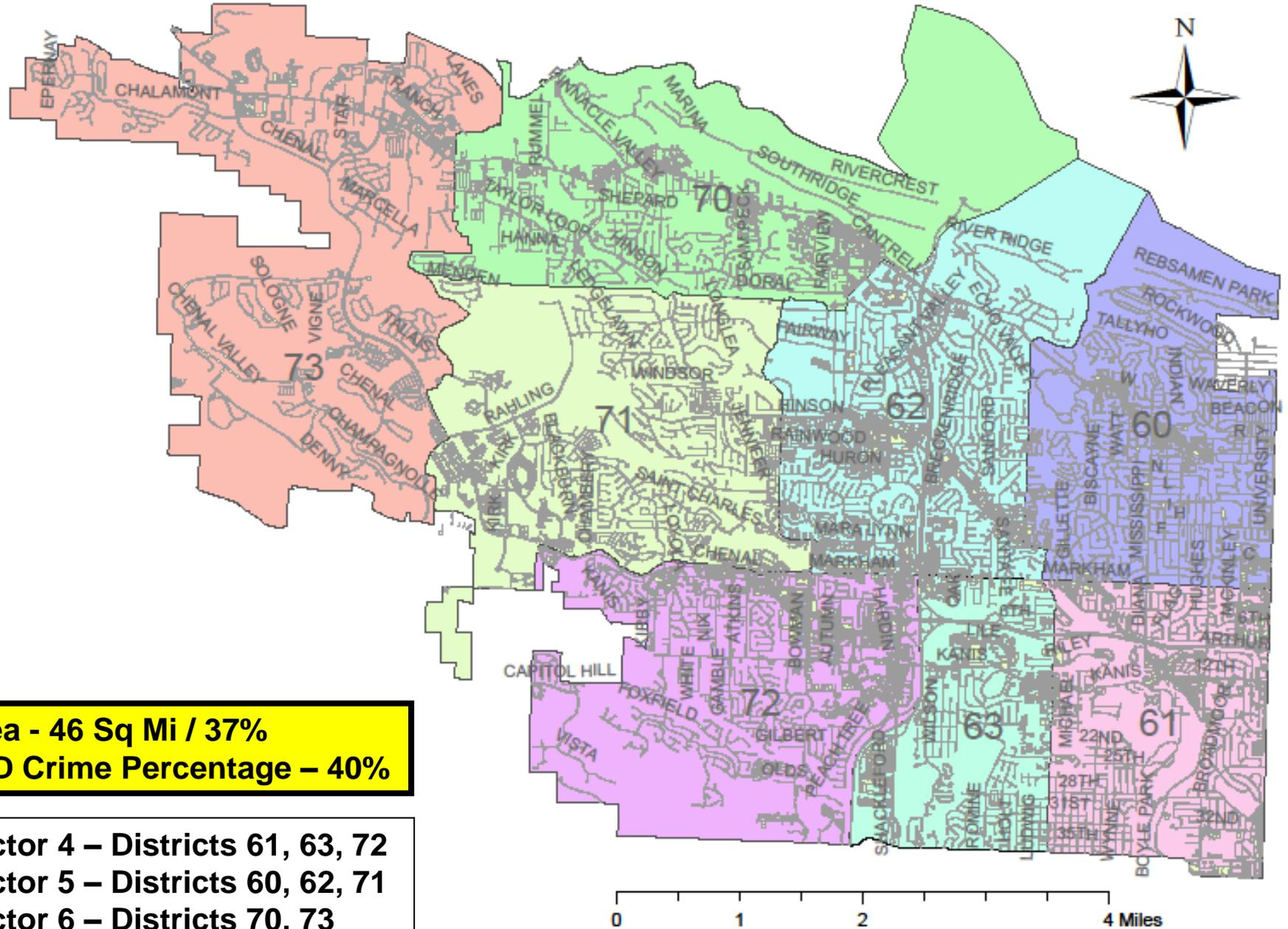
Downtown

Pop - Pending
Area - 34 Sq Mi / 26%
YTD Crime Percentage - 24%



Population based on 2010 Census

Northwest



Area - 46 Sq Mi / 37%
YTD Crime Percentage - 40%

Sector 4 - Districts 61, 63, 72
Sector 5 - Districts 60, 62, 71
Sector 6 - Districts 70, 73



NW Calls for Service

4th Quarter 2022



Top 10 Calls for Service		911 Emergency	Non Emergency	Alarm	Officer Initiated	Total
DISTURBANCE	1	1082	374	0	0	1456
POLICE - ACCIDENT	2	837	463	3	6	1309
BURGLAR ALARM	3	6	504	298	2	810
RESIDENTIAL ALARM	4	6	391	404	0	801
CHECK CONDITION OF SUBJECT	5	390	348	0	2	740
SUSPICIOUS PERSON	6	360	277	0	0	637
VEHICLE	7	216	272	2	21	511
THEFT	8	155	346	1	0	502
ASSIST MEDICAL	9	314	144	3	0	461
TRAFFIC STOP	10	0	40	0	414	454
Grand Total		3366	3159	711	445	7681

These figures are based on offenses reported to LRPD and are retrieved from the Departments Computer Aided Dispatch System and Records Management System.

The figures may include some offenses that may be reclassified after further investigation.



NW Calls for Service

4th Quarter 2022



Nuisance / Quality of Life Calls	911 Emergency	Non- Emergency	Alarm	Officer Initiated	Total
LOITERING	58	90	0	0	148
TRAFFIC VIOLATION	85	43	0	0	128
LOUD MUSIC	46	59	0	0	105
PARKING VIOLATION	10	60	0	1	71
POLICE - OVERDOSE	49	17	0	0	66
HARASSING COMMUNICATIONS	3	44	0	0	47
ANIMAL (MC)	15	15	0	0	30
LOUD PARTY	11	18	0	0	29
INDECENT EXPOSURE	11	13	0	0	24
FIGHT (MC)	17	6	0	0	23
FIREWORKS	5	11	0	0	16
POLICE - SUICIDE	5	1	0	0	6
PROSTITUTION	0	3	0	0	3
POLICE - SUSPICIOUS PACKAGE	0	1	0	0	1
TOTAL	315	381	0	1	697

These figures are based on offenses reported to LRPD and are retrieved from the Departments Computer Aided Dispatch System and Records Management System.

The figures may include some offenses that may be reclassified after further investigation.



Little Rock Police Department

Response Times by Division and Shift

Start Date: 10/1/2022 - End Date: 12/31/2022 11:59:59 PM

	Create To Dispatch	Units Dispatched	Dispatch To On Scene	Units Reported	% Reported	Dispatch To Closed
12						
0700 - 1500	0:00:12:34	3,642	0:00:10:48	2,231	61%	0:00:54:02
1500 - 2300	0:00:12:08	5,298	0:00:10:58	3,148	59%	0:00:47:43
2300 - 0700	0:00:03:43	2,202	0:00:07:47	1,321	60%	0:00:45:59
12 Totals	0:00:10:47	11,142	0:00:10:21	6,700	60%	0:00:49:37
NW						
0700 - 1500	0:00:11:13	3,069	0:00:11:46	2,189	71%	0:00:53:07
1500 - 2300	0:00:10:39	5,095	0:00:10:36	3,737	73%	0:00:56:58
2300 - 0700	0:00:04:26	1,734	0:00:10:02	1,195	69%	0:00:46:31
NW Totals	0:00:09:53	9,898	0:00:10:54	7,121	72%	0:00:54:03
SW						
0700 - 1500	0:00:11:25	3,140	0:00:09:42	2,107	67%	0:00:52:22
1500 - 2300	0:00:08:26	5,120	0:00:09:49	3,058	60%	0:00:42:16
2300 - 0700	0:00:05:17	1,878	0:00:09:52	833	44%	0:00:51:25
SW Totals	0:00:08:54	10,138	0:00:09:47	5,998	59%	0:00:47:11
City Wide	0:00:09:53	31,178	0:00:10:22	19,819	64%	0:00:50:18

These figures are based on offenses reported to LRPD and are retrieved from the Departments Computer Aided Dispatch System and Records Management System.

The figures may include some offenses that may be reclassified after further investigation.

Calls are received and entered into a call type category.

Each of those call types is assigned a priority.

Officers are dispatched and respond to calls by priority.

The lower the priority (9 being low and 2 being high) the longer it may take officers to respond due to the incoming higher priority calls.

Examples of call types and their priorities are:

Priority							
2	3	4	5	6	7	8	9
Active Aggressor	Accident - DWI or w/Injury	Accident - Officer Involved	Accident	Accident - Hit & Run	Animal - Bite	Animal - Loose	Found Property
Robbery Alarm	Kidnapping	Breaking or Entering Auto - JO	Arson Report	Breaking or Entering Auto Report	Assist Other Agency	Police - Assist Party	Gambling Law Violations
Assist Medical	Missing Child	Criminal Trespassing - JO	Battery Report	Check Condition of Subject	Citizen Contact	Fireworks	Kids Playing in the Street
Battery - IP	Commercial Burglary Alarm	Cutting Report	Burglary Report	Criminal Mischief Report	Fraudulent Use of Credit Card	Harassing Communications	Parking Violation
Battery of An Officer	Residential Alarm	Disturbance - IP	Child Abuse Report	Criminal Trespassing	Loitering	Information Report	Property Check
Bomb Threat	Animal - Vicious	Disturbance with Weapon - JO	Disturbance - JO	Disturbance Report	Lost or Stolen License Plate	Attempt to Locate Missing Person	Private Property Tow
Burglary - IP	Battery - JO	Fight Report	Driving While Intoxicated	Forgery Report	Terroristic Threatening	Loud Music	Traffic Violation
Cutting - IP	Breaking or Entering Auto - IP	Robbery of Individual Report	Prisoner Transport	Indecent Exposure	Driving Without Owner Consent	Loud Party	Vacation Home Report
Fight - IP	Burglary - JO	Robbery of Business Report	Sexual Abuse Report	Narcotics Law Violations	Stalled or Broken Down Vehicle	Runaway Juvenile	Abandoned Vehicle
Shot Spotter Activation	Child Abandonment/Unattended	Shots Fired	Standby to Prevent a Disturbance	Theft Report		Prostitution	Attempt to Locate Vehicle
Robbery of Individual - IP	Criminal Mischief - IP	Theft - IP	Theft - JO	Blocked Drive or Alley		Recovered Stolen Vehicle	
Robbery of Business - IP	Criminal Trespassing - IP		Suspicious Vehicle.	Stolen Vehicle Report			
Shooting - IP	Cutting - JO			Wanted Person			
Unknown Trouble	Disturbance with Weapon - IP						

IP – In progress

JO – Just Occurred



Division Roll-Up Numbers

Current Quarter



Part I Offense Comparison - Northwest			
October - December			
Part I Offense	NW		2022 v 2021
	2022	2021	% change
All Homicide Offenses	7	2	250%
Forcible Rape	19	11	73%
Robbery	21	46	-54%
Aggravated Assault	136	234	-42%
Violent Crime	183	293	-38%
Burglary/B & E	135	174	-22%
Larceny/Theft	811	809	0%
Motor Vehicle Theft	76	73	4%
Property Crime	1022	1056	-3%
TOTAL	1205	1349	-11%

These figures are based on offenses reported to LRPD and are retrieved from the Departments Computer Aided Dispatch System and Records Management System.

The figures may include some offenses that may be reclassified after further investigation.



Division Roll-Up Numbers

2022



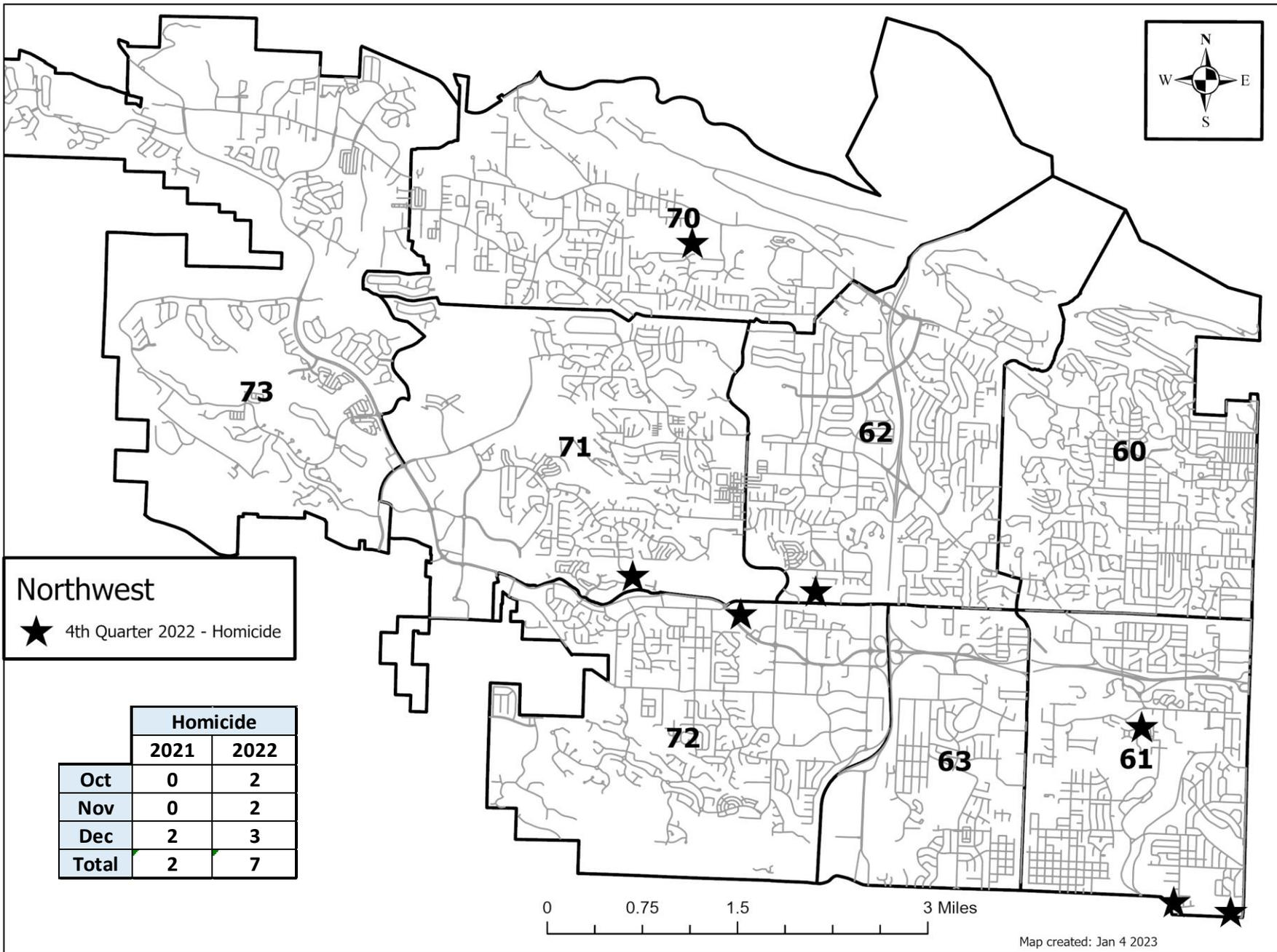
Part I Offense Comparison - Northwest

Jan 1 - Dec 31 2022 v 2021

PART I INCIDENT	NW		2022 v 2021	Last 5 Years		YTD 2022 - BY DISTRICT							
	2022	2021	% change	Avg.	% change	60	61	62	63	70	71	72	73
All Homicide Offenses	28	19	47%	14	94%	5	10	4	5	1	1	1	1
Forcible Rape	55	64	-14%	56	-2%	4	16	9	12	4	1	4	5
Robbery	87	101	-14%	125	-30%	10	22	21	14	1	6	10	3
Aggravated Assault	671	849	-21%	756	-11%	57	207	163	103	29	38	65	9
Violent Crime	841	1033	-19%	951	-12%	76	255	197	134	35	46	80	18
				VC% by district		9%	30%	23%	16%	4%	5%	10%	2%
Burglary/B & E	596	626	-5%	666	-11%	74	171	105	65	44	41	76	20
Larceny/Theft	3322	3141	6%	3988	-17%	420	548	562	589	253	263	545	142
Motor Vehicle Theft	325	324	0%	356	-9%	35	65	80	45	24	21	42	13
Property Crime	4243	4091	4%	5010	-15%	529	784	747	699	321	325	663	175
				PC% by district		12%	18%	18%	16%	8%	8%	16%	4%
TOTAL	5084	5124	-1%	5961	-15%	605	1039	944	833	356	371	743	193
				TC% by district		12%	20%	19%	16%	7%	7%	15%	4%


These figures are based on offenses reported to LRPD and are retrieved from the Departments Computer Aided Dispatch System and Records Management System.

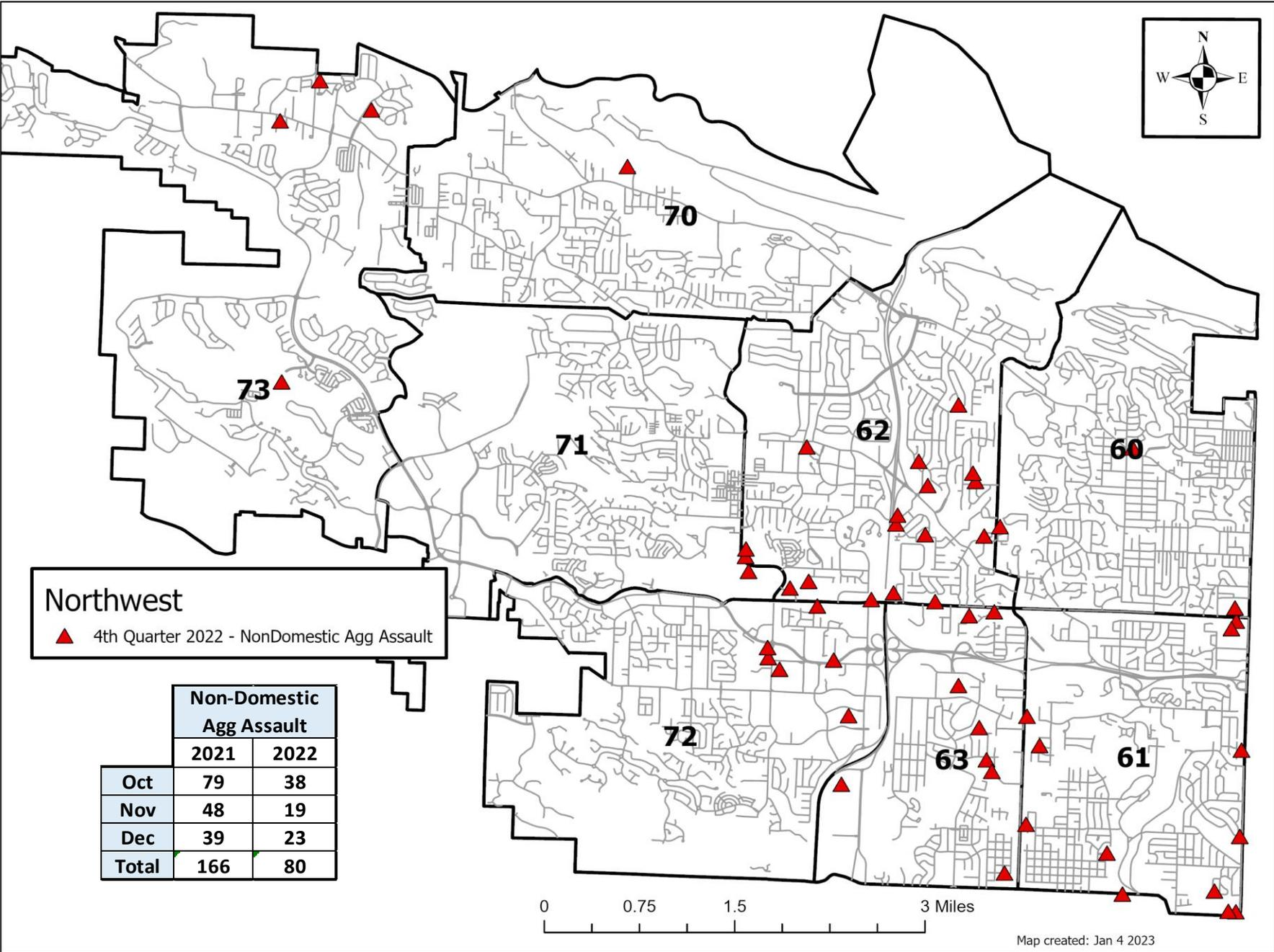
The figures may include some offenses that may be reclassified after further investigation.

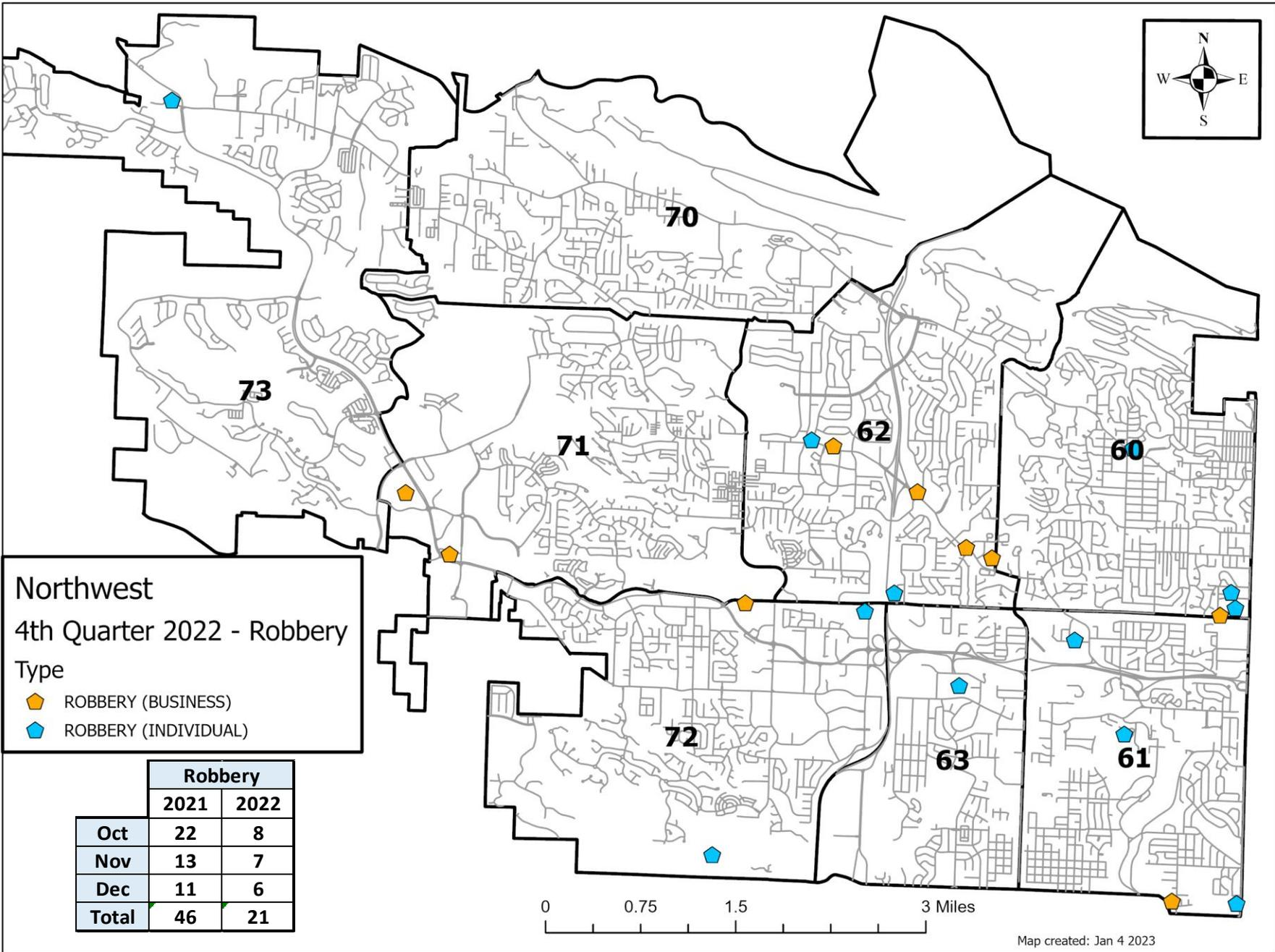


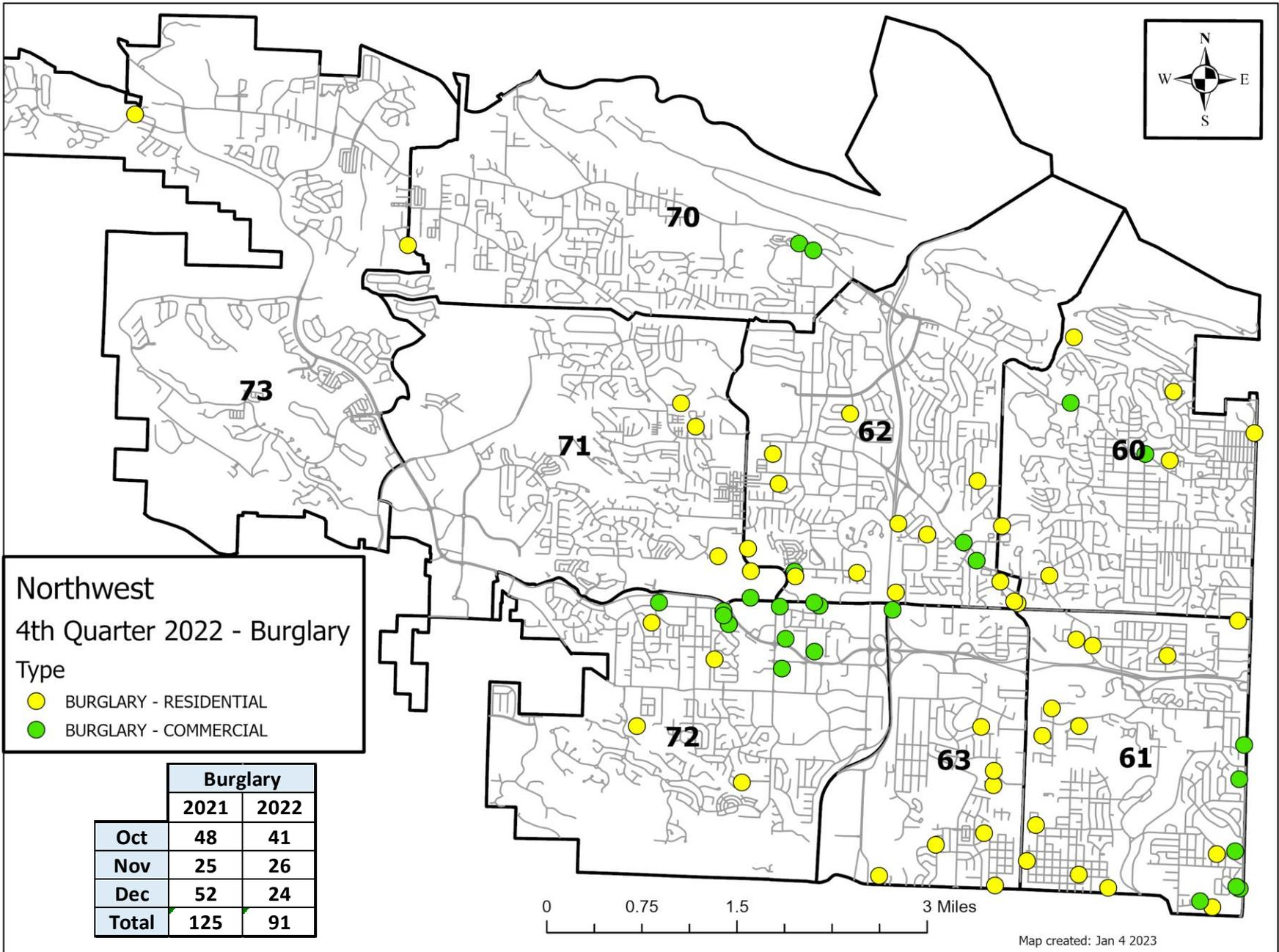
Northwest
★ 4th Quarter 2022 - Homicide

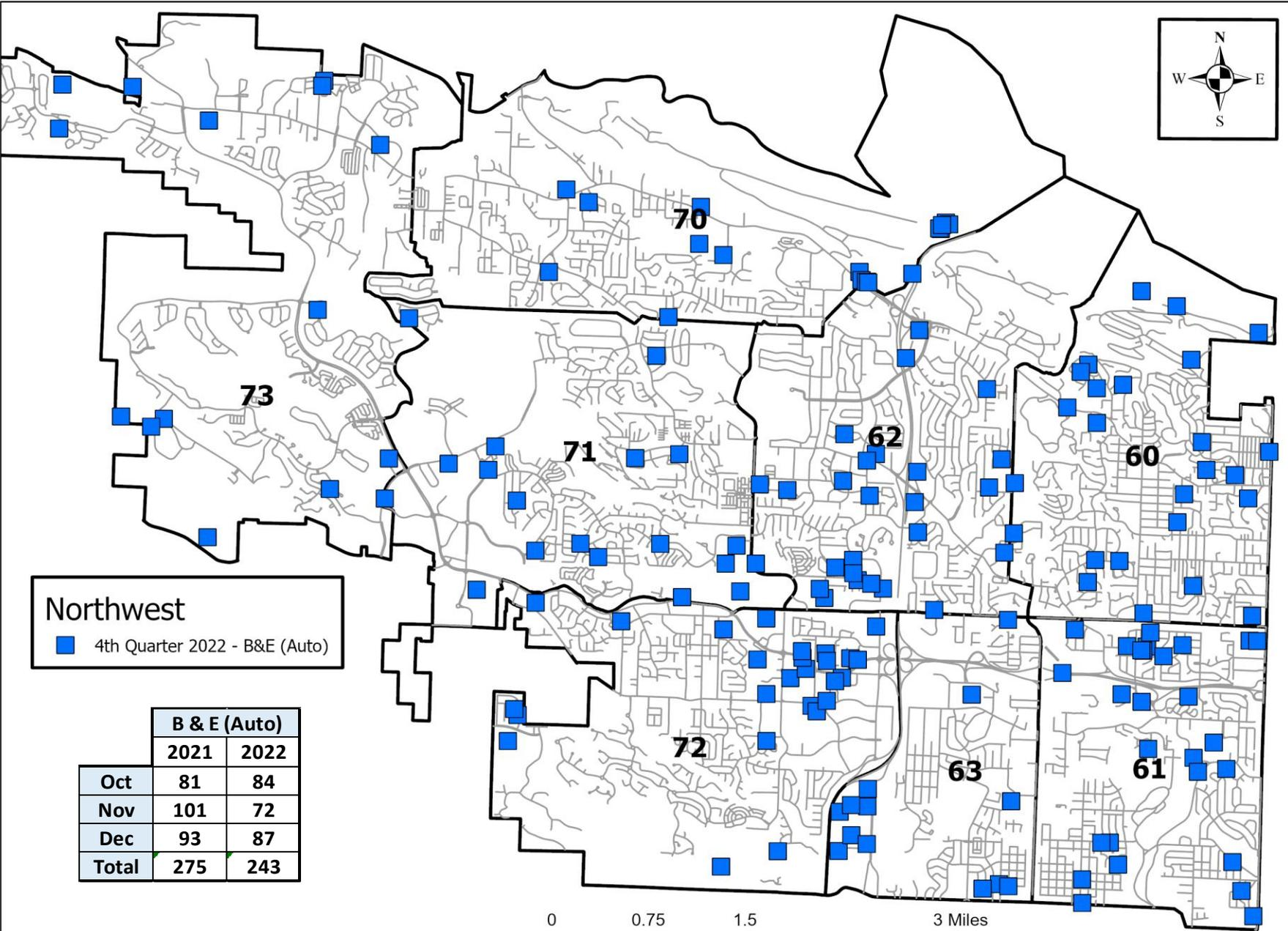
	Homicide	
	2021	2022
Oct	0	2
Nov	0	2
Dec	2	3
Total	2	7








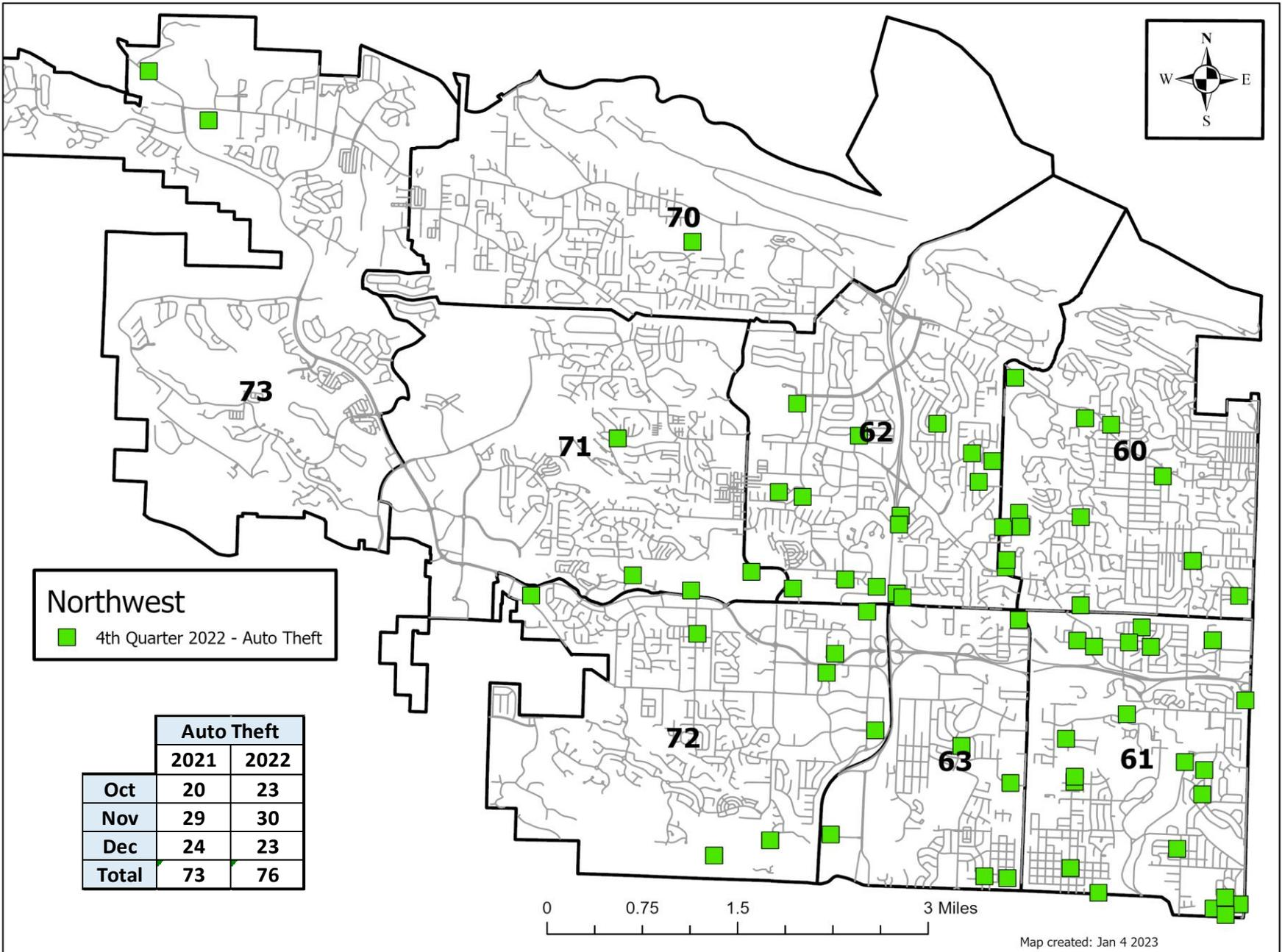




Northwest
■ 4th Quarter 2022 - B&E (Auto)

	B & E (Auto)	
	2021	2022
Oct	81	84
Nov	101	72
Dec	93	87
Total	275	243







Officer Activity

4th Quarter 2022



Arrests	Total
FELONY	97
MISD	294
Total	391

These figures are based on offenses reported to LRPD and are retrieved from the Departments Computer Aided Dispatch System and Records Management System.


The figures may include some offenses that may be reclassified after further investigation.



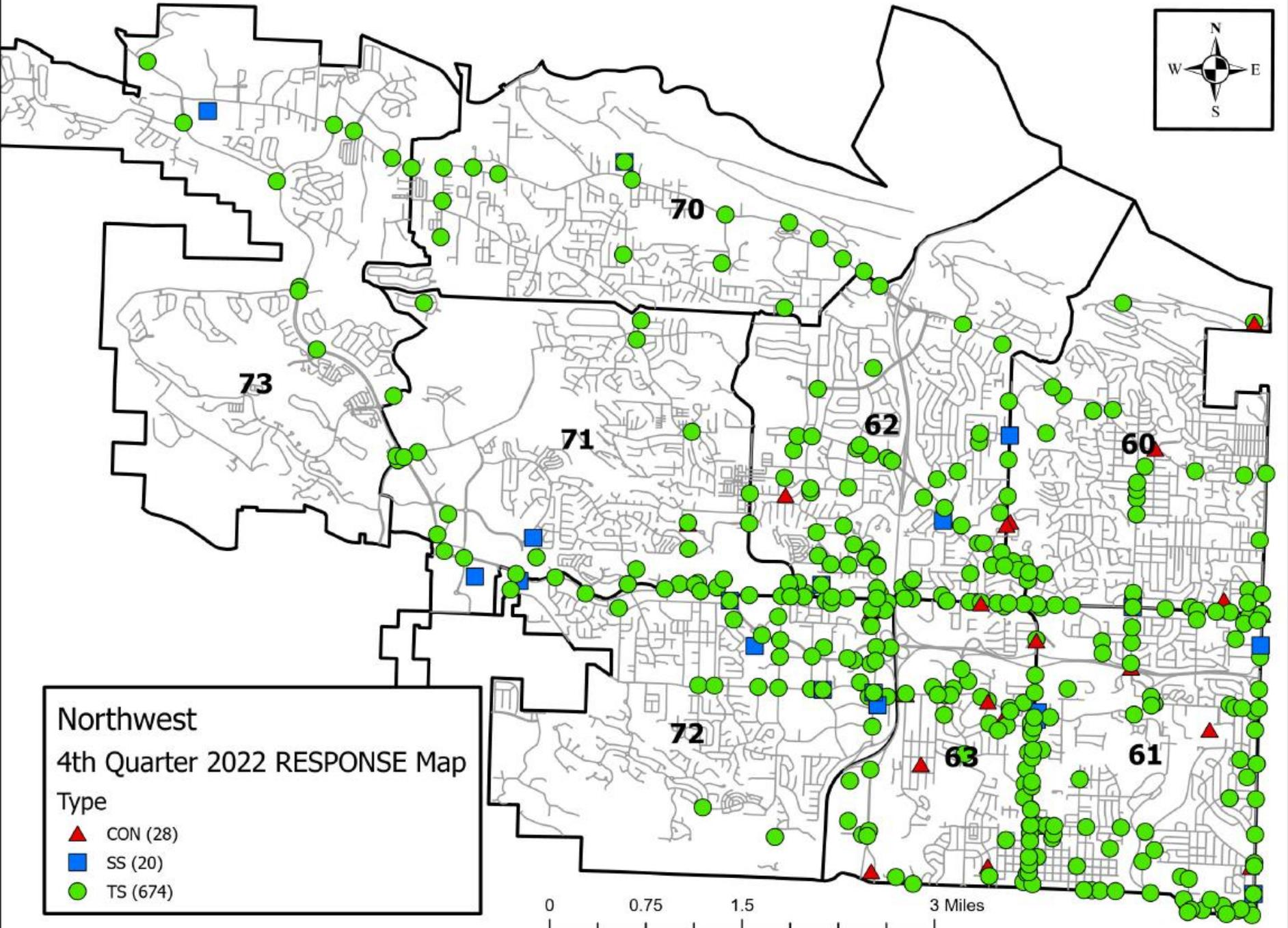
Northwest
4th Quarter 2022 RESPONSE Map

Type

- ▲ CON (28)
- SS (20)
- TS (674)



Map created: Jan 4 2023





Special Assignments 4th Quarter 2022



Special Assignment Clearances	Cases Assigned	Arrests	Cleared by Other Means
October	136	14	18
November	96	4	11
December	94	6	13
Total	326	24	42

Cases Assigned	326
Cases Cleared	66
Cases Cleared by Arrest	24
Clearance Rate	19%

These figures are based on offenses reported to LRPD and are retrieved from the Departments Computer Aided Dispatch System and Records Management System.

The figures may include some offenses that may be reclassified after further investigation.



NW



4th Quarter Totals

	Days	3-11	Midnights	Total
Calls for Service	5526	7920	5008	18454
4th Qtr Weapons Recovered	3	10	0	13
2022 Weapons Recovered				161
Felony Charges	105	103	26	234
Misdemeanor Charges	232	306	109	647
Traffic Citations	419	290	9	718
Hazardous Violations	59	95	3	157
Hazardous Violations w/acc	205	94	5	304

These figures are based on offenses reported to LRPD and are retrieved from the Departments Computer Aided Dispatch System and Records Management System.

The figures may include some offenses that may be reclassified after further investigation.



LITTLE ROCK POLICE DEPARTMENT PRESS RELEASE



LRPD Media Contact:
Mark Edwards
501-539-2865
mnedwards@littlerock.gov

NEWS RELEASE

The Little Rock Police Department now has a Telephone Reporting Unit. With the growth of our city, we have now established a phone number and email to address the growing needs of our community.

Effective immediately, citizens can also call 501-918-4397 or email TRU@littlerock.gov to report the following:

- Auto Breaking or Entering (delayed report or single incident)
- Criminal Mischief
- Directed Patrol Request
- Financial Identity Fraud
- Forgery
- Fraudulent Use of a Credit Card
- General Information
- Harassing Communications
- Hit and Run Accident (No Injury- Private Property)
- Lost/Stolen License Plate
- Private Property Accident (No Injury)
- Terroristic Threatening (Suspect Not Present)
- Theft Reports, to include shoplifting incidents in which no suspect is in custody
- Vacation Home Reports
- Lost or Missing Property
- Reporting supplemental information to an existing report
- Private Property damage when there is no apparent criminal intent
- Fraudulent payment/solicitation scams (No suspect information)
- Attempted breaking and entering of unoccupied buildings, such as: garages, sheds, vacant or foreclosed homes

If anyone has used the non-emergency number (501)371-4829 in the past, you may still use it. However, we ask that you only use it in times of non-emergency that does not apply to the above list and still may need the assistance of an officer. Again, as the needs of the City of Little Rock expand, the Little Rock Police Department is committed to implementing effective measures designed to serve the community.

###

ONLINE REPORTING

Now Available



Below is a list of all incident types we currently offer.

Breaking or Entering, Criminal Mischief, Forgery, Fraudulent Use of a Credit/Debit Card, Identity Theft, Information Report, Interference with Visitation, Lost Property, Mail/Package Theft, Private Property Accident, Shoplifting (Business filers only), Terroristic Threatening, Harassing Communications, and Theft

For other incidents normally referred to TRU, please continue to utilize TRU@littlerock.gov or 501-918-4397.

You can now go online and submit an official police report using our new online reporting system. Visit www.littlerock.gov/onlinereport



YourLRPD



**Real-time information
at the tip of your fingers.**



Alerts, reports, messages,
contacts, stats, and more!



<https://apps.apple.com/us/app/yourlrpd/id1621738128>



**HELP US BUILD A BETTER LITTLE ROCK.
HELP US BUILD A BETTER BLUE.**

In Little Rock, we believe policing is all about community.
It's about making our neighborhoods safer and helping others.
It's about providing stability, compassion and a sense of calm.
If you share those beliefs, then we'd like you to join us!

Buildabetterblue.org





Chief's Office

Little Rock Police Department

615 West Markham Street

Little Rock, AR 72201

Office Phone – (501) 371-4621



Major Jordan Neufer

Northwest Patrol Division

Commander

jneufer@littlerock.gov

Office Phone - (501) 371 – 4513

NW Main – (501) 918 – 3500

Victim Services

Help Line - (501) 918 – 4357

Telephone Reporting Unit

(501) 918 – 4397

TRU@littlerock.gov

Non-Emergency

Help Line - (501) 371 – 4829



Lieutenant Aaron Simon

Northwest Patrol Division

Special Assignments

asimon@littlerock.gov

Office Phone - (501) 918 – 3506

NWDO Main – (501) 918 - 3502

Crime Stoppers

(501) 340 - 8477

TIP Line

(Violent Crimes) (501) 371-INFO

COVID -19 Info

**Arkansas Dept of Health
Emergency Comm. Center**

1-800-651-3493

501-661-2136 (After Hours)



ANY QUESTIONS?