# LITTLE ROCK 2023 COMMUNITY TRANSPORTATION SURVEY

results

Little Rock Planning & Development Department

723 W. Markham Little Rock, AR 72201





# Background

The City of Little Rock is working to develop a new Master Transportation Plan designed to be equitable and safe for all users, provide desirable access opportunities to all transportation modes, and to promote and support the continued economic growth and prosperity of the city and its citizens. This new document will be envisioned to replace the existing 2018 Master Street Plan. For this purpose, the City sought public input through the 2023 Community Transportation Survey as early project guidance for the development of the new citywide transportation plan. The survey was open from February 10th to March 31st and received 646 submissions.

### **PUBLIC OUTREACH**

The community survey was initiated by Planning & Development staff and open from February 10<sup>th</sup> to March 31<sup>st</sup>. The survey was hosted through Microsoft Forms and available in English and Spanish. Participation was self-selected and therefore public outreach to diverse groups was imperative. A webpage on the City's website was created to provide the public with information, updates, and access to the survey: <a href="https://www.littlerock.gov/transport">https://www.littlerock.gov/transport</a>.

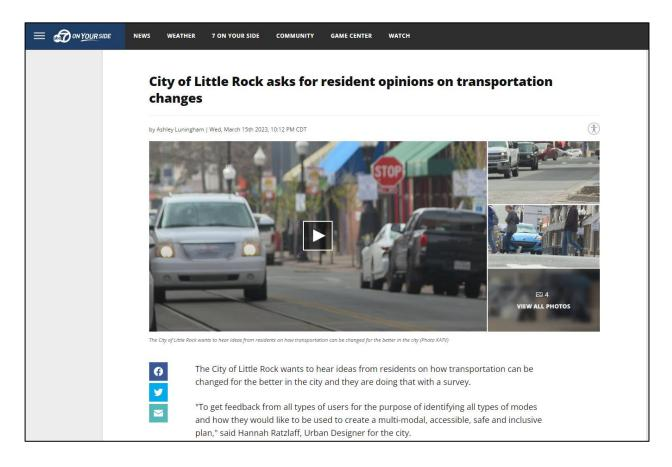


The survey was sent to community interest groups and contacts of all registered Neighborhood Associations in the city. Flyers for the survey were posted at all Community & Recreation Centers. Social media posts providing a link to the survey were posted on the City's Facebook and Instagram nine (9) times between March 7th and March 31st.





On March 15th, KATV ABC 7 interviewed Planning & Development staff in downtown Little Rock to spread the word about the community survey. KATV's Ashley Ludingham aired the interview and survey information during the 10PM news, An article was published about the survey and the City's wider goals for the transportation plan.



# Insights

### COMMUTER INSIGHTS

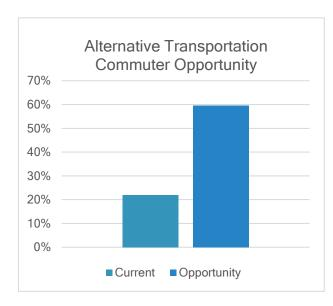
of single occupant vehicle commuters would prefer to use an alternative mode of transportation.

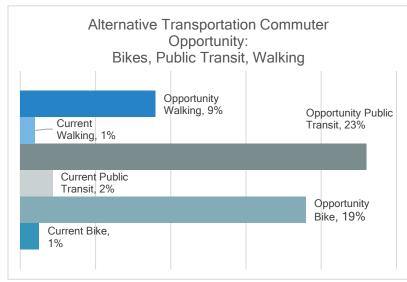
78% of respondents use their single occupant vehicle for their regular commute. 64% of these commuters would prefer to use an alternative mode of transportation.

Today, 22% of all commuters use alternative modes of transportation other than a personal vehicle/carpool. If safe and accessible infrastructure existed for alternative modes of transportation, 60% of commuters would be using alternative modes of transportation in Little Rock.

If achieved, Little Rock could reduce personal vehicle use for commuter trips from 78% to 40%, becoming a majority alternative transport commuter city.

56% of commuter trips are 5 miles or less. This means more than half of commuter trips recorded through this survey are within the range of micromobility and bicycle modes. 13% of commuter trips are within walking distance.

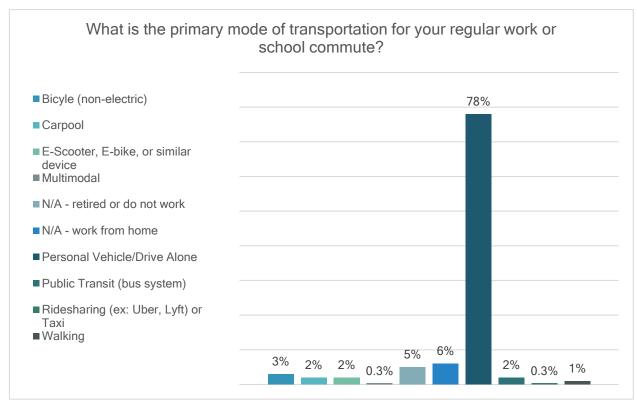


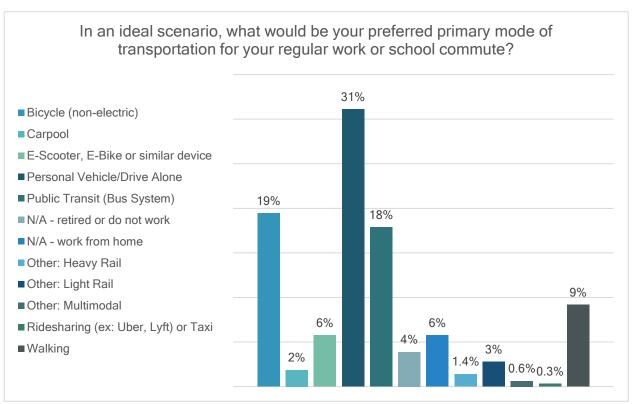


Note: Totals for 'Opportunity Public Transit' include bus, heavy rail, and light rail.

### **COMMUTER INSIGHTS**

Only 31% of commuters would prefer to keep using their personal vehicle in an ideal commute scenario. Of the respondents who chose "Other" to describe a mode option not listed, a majority expressed preference for a light rail system.



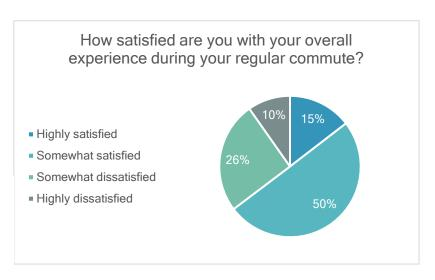


### TRIP SATISFACTION INSIGHTS

36% of commuters are less than satisfied with their regular commute. Of these respondents who chose 'somewhat dissatisfied' and 'highly dissatisfied', 65% would prefer a mode different than their current use.

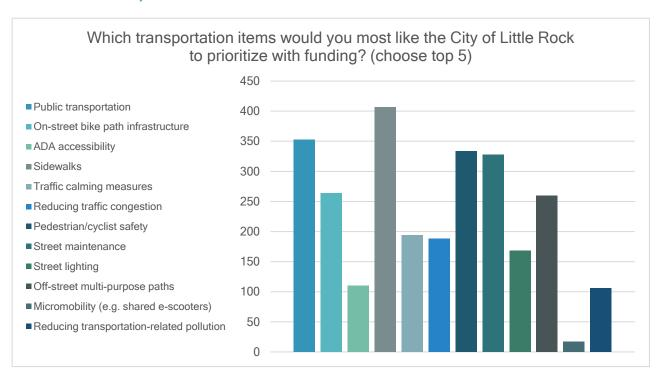
36%

of commuters are less than satisfied with their regular commute.



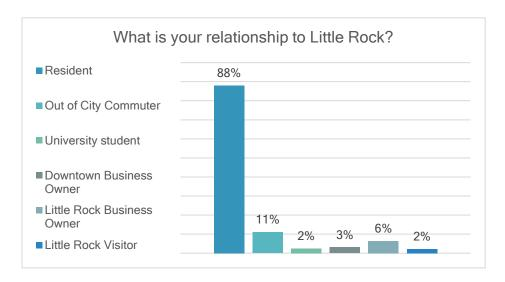
### PRIORITIZING CITY FUNDED IMPROVEMENTS

The top 5 transportation items voiced for City funding priorities are sidewalks, public transportation, pedestrian/cyclist safety, street maintenance, and bike path infrastructure (onstreet and off-street).

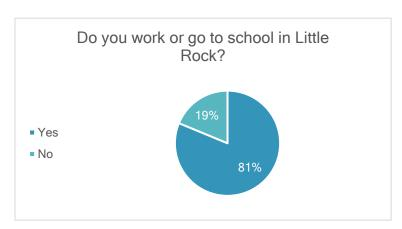


## Results

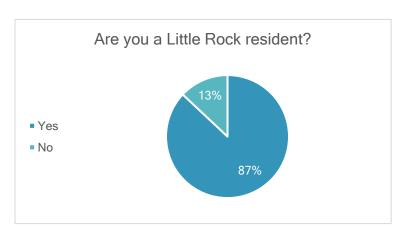
Question 1: What is your relationship to Little Rock?



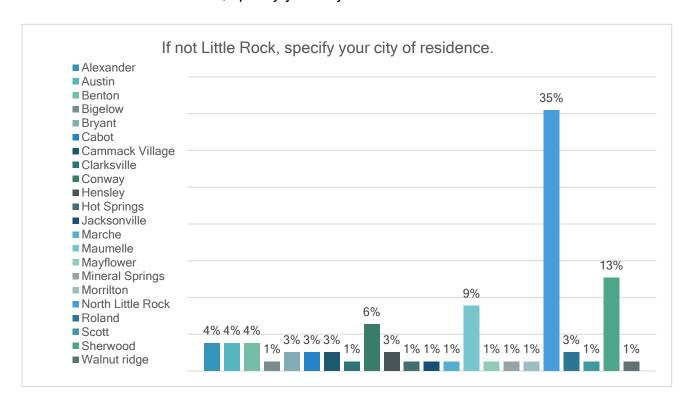
Question 2: Do you work or go to school in Little Rock?



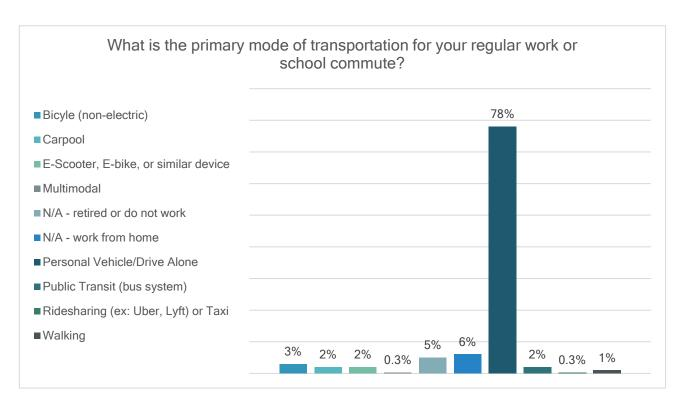
Question 3: Are you a Little Rock resident?



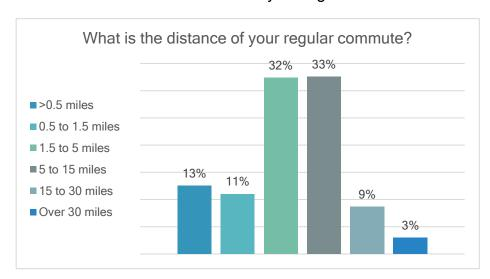
Question 4: If not Little Rock, specify your city of residence?



**Question 5:** What is the primary mode of transportation for your regular work or school commute?



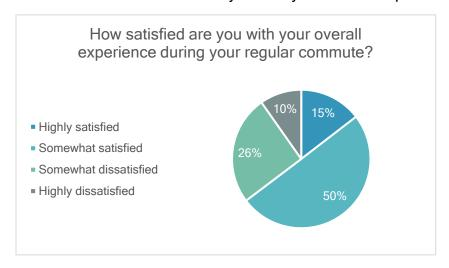
Question 6: What is the distance of your regular commute?



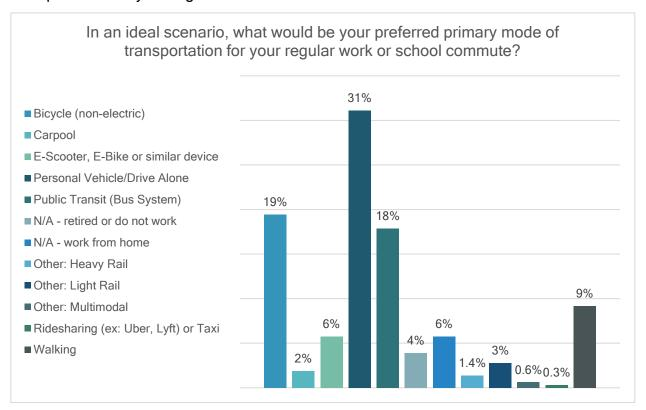
Question 7: What is your home zip code?

Question 8: What is your work zip code?

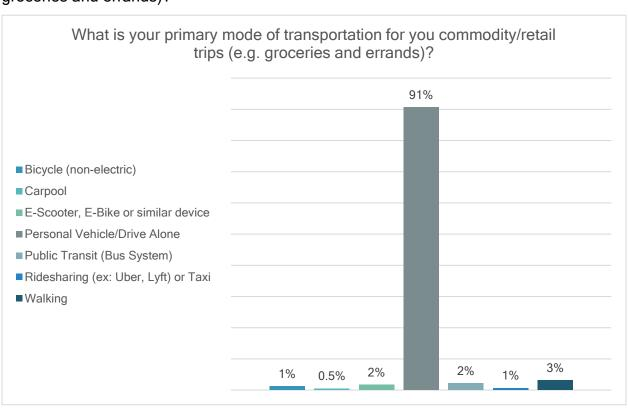
Question 9: How satisfied are you with your overall experience during your regular commute?



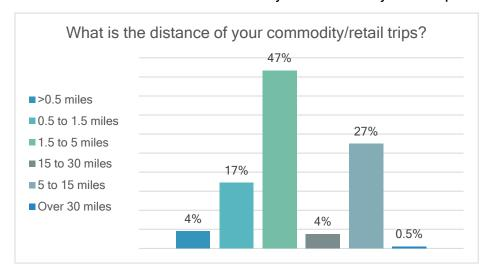
Question 10: In an ideal scenario, what would be your preferred primary mode of transportation for your regular work or school commute?



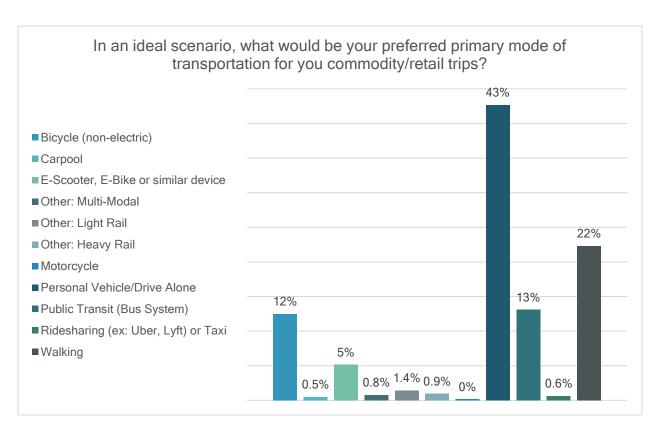
**Question 11:** What is your primary mode of transportation for your commodity/retail trips (e.g., groceries and errands)?



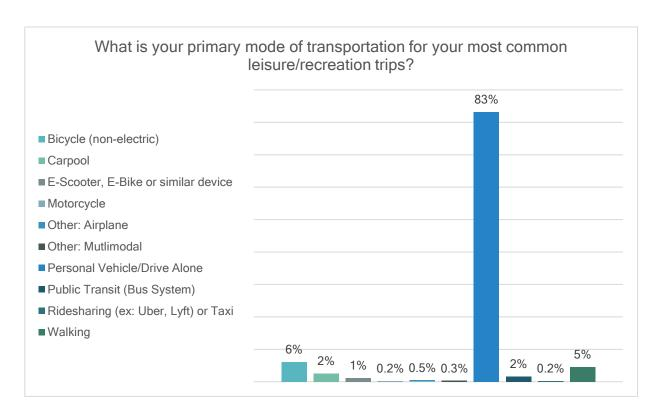
Question 12: What is the distance of your commodity/retail trips?



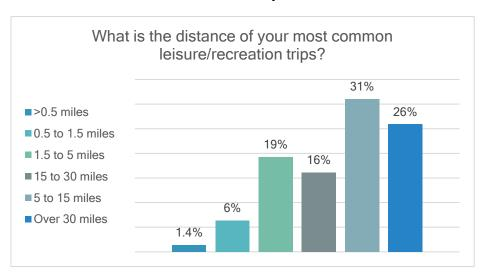
**Question 13:** In an ideal scenario, what would be your preferred primary mode of transportation for your commodity/retail trips?



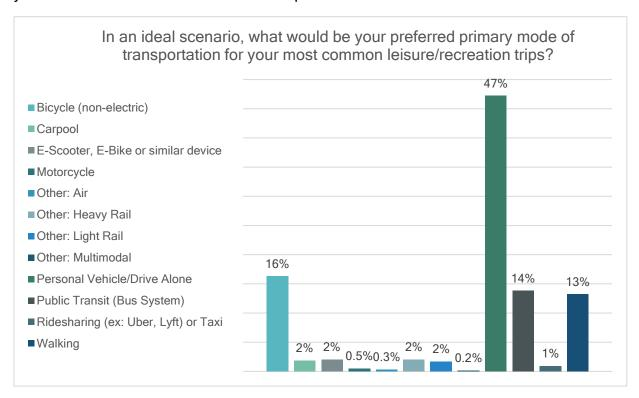
Question 14: In an ideal scenario, what would be your preferred primary mode of transportation for your commodity/retail trips?



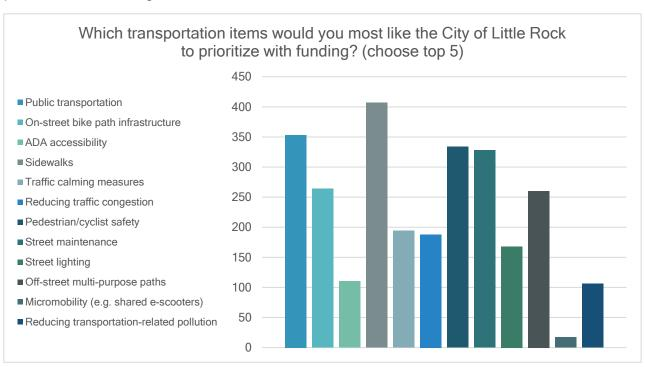
Question 15: What is the distance of your most common leisure/recreation trips?



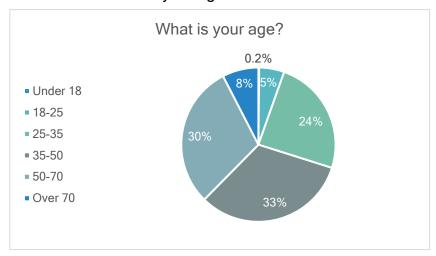
**Question 16:** In an ideal scenario, what would be your preferred primary mode of transport for your most common leisure/recreation trips?



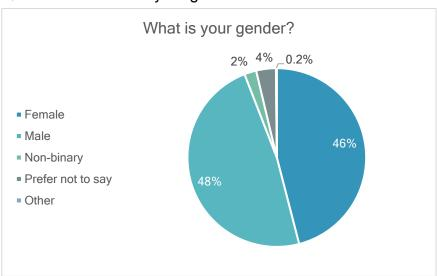
**Question 17:** Which transportation items would you most like the City of Little Rock to prioritize with funding?



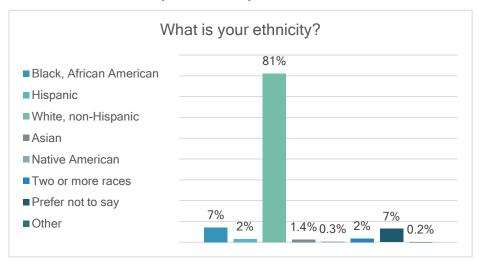
Question 18: What is your age?



Question 19: What is your gender?



Question 20: What is your ethnicity?



Question 21: What is your annual household income?

