

Little Rock Police Department NORTHWEST DIVISION



1st Quarter 2023 Neighborhood Meeting







Agenda

- Overview
- Division Personnel / Equipment
- Quarterly Crime Stats
- Comments
- Questions

Division Organization

Field Services Bureau
Assistant Chief
Andre Dyer



Division Commander Major Jordan Neufer



0700 – 1500 **Sector 6**(70, 73)
Lieutenant
Michael Terry



1500 – 2300 **Sector 4** (61, 63, 72) Lieutenant Michael Ford



2300 – 0700 **Sector 5**(60, 62, 71)
Lieutenant
Brian Grigsby



Special Assignment Unit





Personnel



1 – Major

4 - Lieutenants

11 – Sergeants

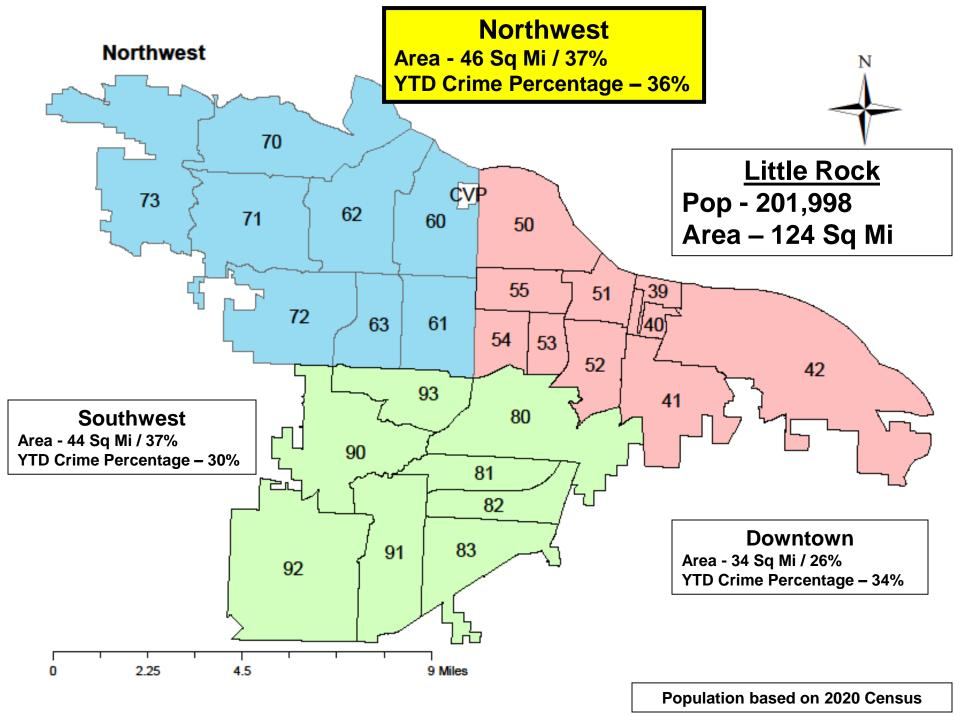
1 – K9 Officer

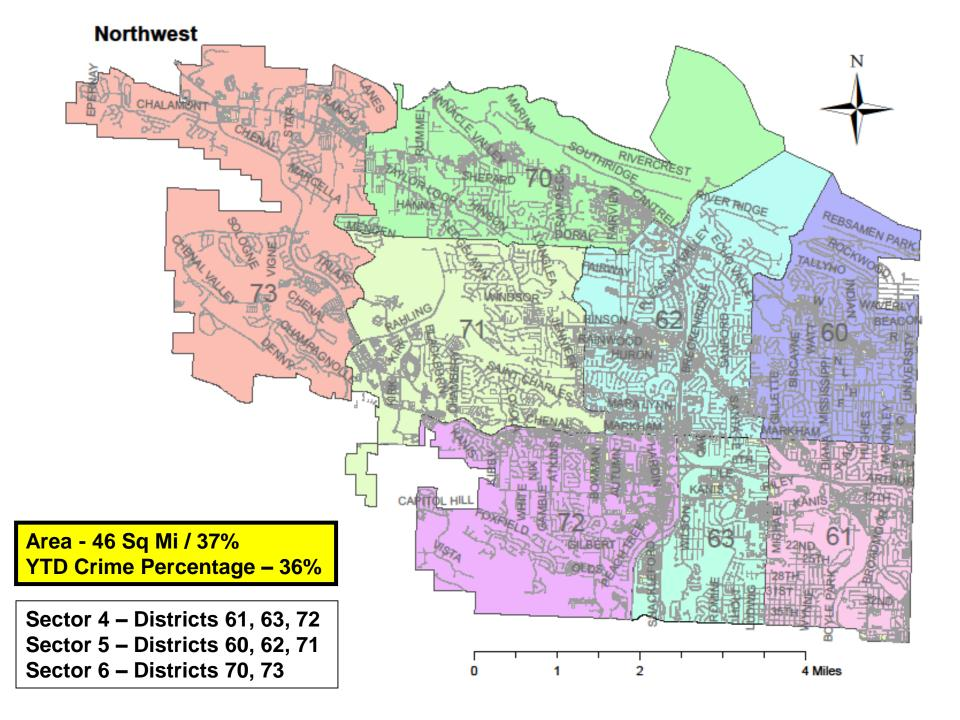
5 – Detectives

1 – CRU

64 – Regular Patrol Officers (9 of the 64 are PPO's) 86 – Total Sworn

The Northwest Division is authorized <u>87</u> regular patrol officers. The Division currently has <u>64</u> regular patrol officers assigned. We are operating at <u>74%</u> of our authorized strength. Of the <u>64</u> officers, <u>14%</u> are on probation with <u>less than 2 years experience</u>.







Top 10 Calls for Service



1st Quarter 2023

Top 10 Calls for Service		911 Emergency	Non Emergency	Alarm	Officer Initiated	Total
DISTURBANCE	1	1089	457	1	1	1548
POLICE - ACCIDENT	2	705	429	0	6	1140
BURGLAR ALARM	3	2	421	301	0	724
CHECK CONDITION OF SUBJECT	4	365	366	0	0	731
RESIDENTIAL ALARM	5	4	353	355	0	712
SUSPICIOUS PERSON	6	349	342	0	0	691
INFORMATION REPORT	7	75	340	1	22	438
THEFT	8	148	311	1	1	461
VEHICLE	9	176	268	0	25	469
TRAFFIC STOP	10	0	230	0	448	678
Grand Total		2913	3517	659	503	7592

These figures are based on offenses reported to LRPD and are retrieved from the Departments Computer Aided Dispatch System and Records Management System.



Nuisance/Quality of Live Calls



1st Quarter 2023

	911	Non-		Officer	
Nuisance / Quality of Life Calls	Emergency	Emergency	Alarm	Initiated	Total
LOITERING	57	81	0	1	139
TRAFFIC VIOLATION	108	59	0	0	167
LOUD MUSIC	44	68	0	0	112
PARKING VIOLATION	6	49	0	1	56
POLICE - OVERDOSE	53	14	0	1	68
HARASSING COMMUNICATIONS	4	57	0	0	61
ANIMAL (MC)	18	10	0	0	28
LOUD PARTY	10	16	0	0	26
INDECENT EXPOSURE	16	8	0	0	24
FIGHT (MC)	14	6	0	0	20
FIREWORKS	5	5	0	0	10
POLICE - SUICIDE	4	1	0	0	5
PROSTITUTION	0	0	0	0	0
POLICE - SUSPICIOUS PACKAGE	4	4	0	0	8
TOTAL	343	378	0	3	724

These figures are based on offenses reported to LRPD and are retrieved from the Departments Computer Aided Dispatch System and Records Management System.



Little Rock Police Department Response Times by Division and Shift

Start Date: 1/1/2023 - End Date: 3/31/2023 11:59:59 PM

	Create To Dispatch	Units Dispatched	Dispatch To On Scene	Units Reported	% Reported	Dispatch To Closed
<u>12</u>						
0700 - 1500	0:00:12:23	3,279	0:00:10:50	1,887	58%	0:00:55:41
1500 - 2300	0:00:08:06	5,438	0:00:09:32	3,147	58%	0:00:43:09
2300 - 0700	0:00:05:52	2,492	0:00:08:03	1,485	60%	0:00:43:36
12 Totals	0:00:08:58	11,209	0:00:09:38	6,519	58%	0:00:47:08
NW						
0700 - 1500	0:00:12:25	3,131	0:00:11:36	2,181	70%	0:00:55:31
1500 - 2300	0:00:10:34	4,584	0:00:11:22	3,044	66%	0:00:48:54
2300 - 0700	0:00:06:46	1,997	0:00:09:13	1,208	60%	0:00:45:49
NW Totals	0:00:10:29	9,712	0:00:11:04	6,433	66%	0:00:50:34
<u>sw</u>						
0700 - 1500	0:00:09:22	2,915	0:00:08:50	1,978	68%	0:00:51:44
1500 - 2300	0:00:10:12	5,054	0:00:09:48	3,136	62%	0:00:42:27
2300 - 0700	0:00:05:43	2,296	0:00:09:24	1,284	56%	0:00:45:09
SW Totals	0:00:09:02	10,265	0:00:09:24	6,398	62%	0:00:45:51
City Wide	0:00:09:29	31,186	0:00:10:03	19,350	62%	0:00:47:50

Call Source(s):911 4/12/2023 4:04:52 PM

These figures are based on offenses reported to LRPD and are retrieved from the Departments Computer Aided Dispatch System and Records Management System.

Calls are received and entered into a call type category.

Each of those call types is assigned a priority.

Officers are dispatched and respond to calls by priority.

The lower the priority (9 being low and 2 being high) the longer it may take officers to respond due to the incoming higher priority calls.

Examples of call types and their priorities are:

	Priority						
2	3	4	5	6	7	8	9
Active Aggressor	Accident - DWI or w/Injury	Accident - Officer Involved	Accident	Accident - Hit & Run	Animal - Bite	Animal - Loose	Found Property
Robbery Alarm	Kidnapping	Breaking or Entering Auto - JO	Arson Report	Breaking or Entering Auto Report	Assist Other Agency	Police - Assist Party	Gambling Law Violations
Assist Medical	Missing Child	Criminal Trespassing - JO	Battery Report	Check Condition of Subject	Citizen Contact	Fireworks	Kids Playing in the Street
Battery - IP	Commercial Burglary Alarm	Cutting Report	Burglary Report	Criminal Mischief Report	Fraudulent Use of Credit Card	Harassing Communications	Parking Violation
Battery of An Officer	Residential Alarm	Disturbance - IP	Child Abuse Report	Criminal Trespassing	Loitering	Information Report	Property Check
Bomb Threat	Animal - Vicious	Disturbance with Weapon - JO	Disturbance - JO	Disturbance Report	Lost or Stolen License Plate	Attempt to Locate Missing Person	Private Property Tow
Burglary - IP	Battery - JO	Fight Report	Driving While Intoxicated	Forgery Report	Terroristic Threatening	Loud Music	Traffic Violation
Cutting - IP	Breaking or Entering Auto - IP	Robbery of Individual Report	Prisoner Transport	Indecent Exposure	Driving Without Owner Consent	Loud Party	Vacation Home Report
Fight - IP	Burglary - JO	Robbery of Business Report	Sexual Abuse Report	Narcotics Law Violations	Stalled or Broken Down Vehicle	Runaway Juvenile	Abandoned Vehicle
Shot Spotter Activation	Child Abandonment/Unattended	Shots Fired	Standby to Prevent a Disturbance	Theft Report		Prostitution	Attempt to Locate Vehicle
Robbery of Individual - IP	Criminal Mischief - IP	Theft - IP	Theft - JO	Blocked Drive or Alley		Recovered Stolen Vehicle	
Robbery of Business - IP	Criminal Trespassing - IP		Suspicious Vehicle.	Stolen Vehicle Report			
Shooting - IP	Cutting - JO			Wanted Person			
Unknown Trouble	Disturbance with Weapon - IP						



Division Roll-Up Numbers Current Quarter



Part I Offense Comparison - Northwest					
ar 2023 v 2022					
N	IW	2023 v 2022			
2023	2022	% change			
2	5	-60%			
9	11	-18%			
25	19	32%			
186	160	16%			
222	195	14%			
125	130	-4%			
793	784	1%			
84	78	8%			
1002	992	1%			
1224	1187	3%			
	2023 v 2022 2023 2 9 25 186 222 125 793 84 1002	NW 2023 2022 2 5 9 11 25 19 186 160 222 195 125 130 793 784 84 78 1002 992			

These figures are based on offenses reported to LRPD and are retrieved from the Departments Computer Aided Dispatch System and Records Management System.



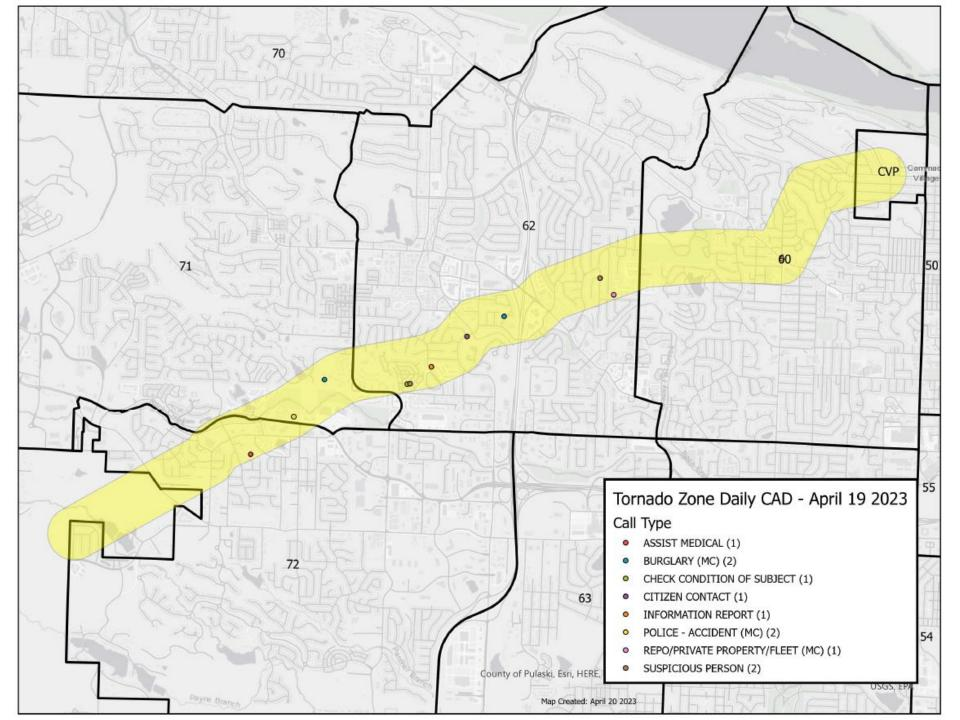
Division Roll-Up Numbers YTD

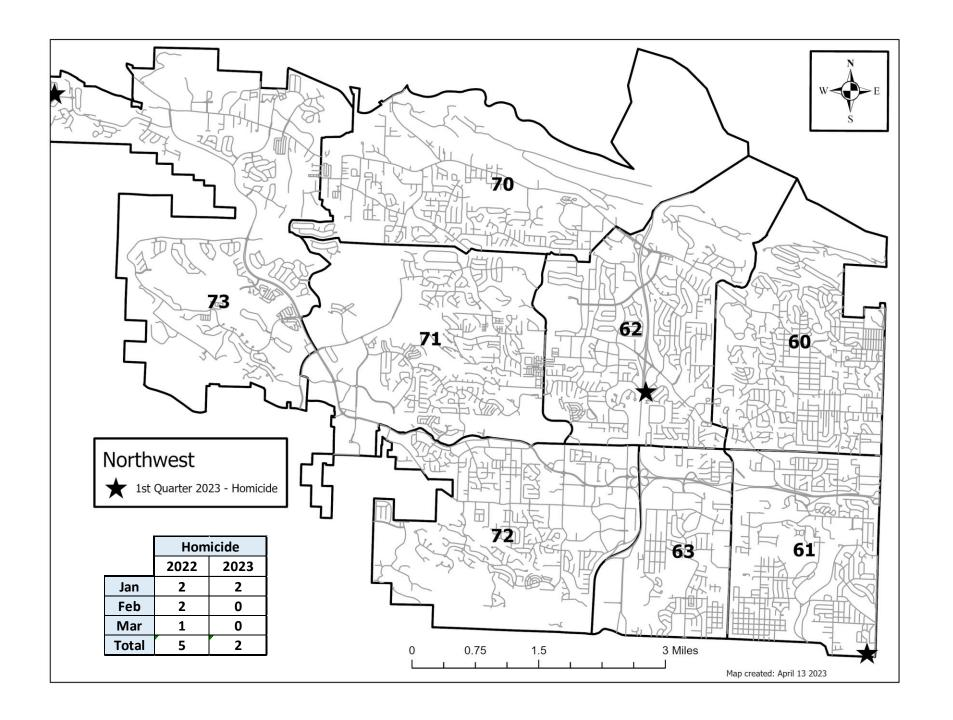


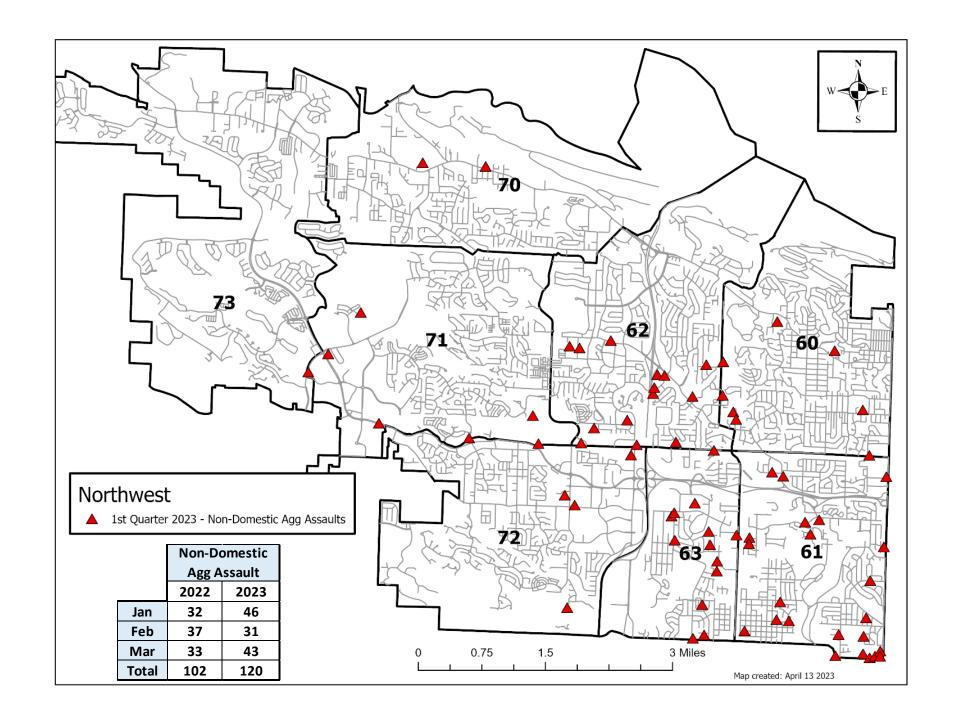
Part I Offense Comparison - Northwest

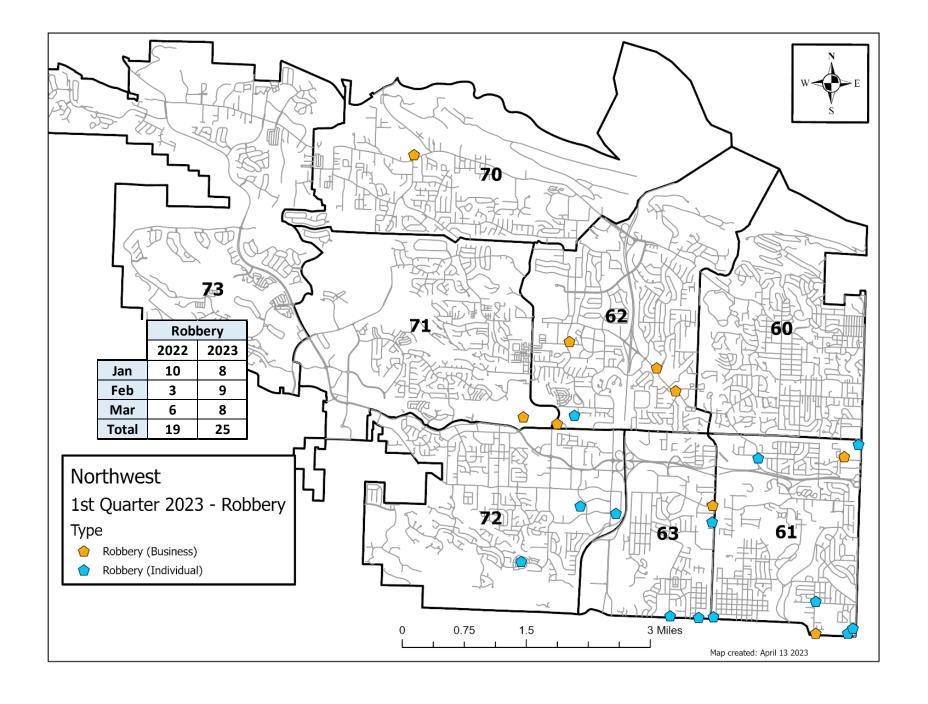
	Jan 1 - April 17 2023 v 2022												
PART I INCIDENT	N	W	2023 v 2022	Last	5 Years	YTD 2023 - BY DISTRICT							
	2023	2022	% change	Avg.	% change	60	61	62	63	70	71	72	73
All Homicide Offenses	2	6	-67%	4	-44%	0	0	1	0	0	0	0	1
Forcible Rape	12	12	0%	16	-23%	1	3	2	3	0	1	1	1
Robbery	28	24	17%	27	3%	0	11	6	5	1	1	4	0
Aggravated Assault	216	196	10%	197	10%	20	66	49	31	6	13	24	7
Violent Crime	258	238	8%	244	6%	21	80	58	39	7	15	29	9
				VC% b	y district	8%	31%	22%	15%	3%	6%	11%	3%
Burglary/B & E	167	163	2%	158	6%	27	34	34	22	5	19	22	4
Larceny/Theft	907	947	-4%	977	-7%	104	154	146	153	52	90	164	44
Motor Vehicle Theft	91	88	3%	92	-1%	9	12	25	14	2	10	18	1
Property Crime	1165	1198	-3%	1227	-5%	140	200	205	189	59	119	204	49
				PC% b	y district	12%	17%	18%	16%	5%	10%	18%	4%
TOTAL	1423	1436	-1%	1471	-3%	161	280	263	228	66	134	233	58
				TC% b	y district	11%	20%	18%	16%	5%	9%	16%	4%

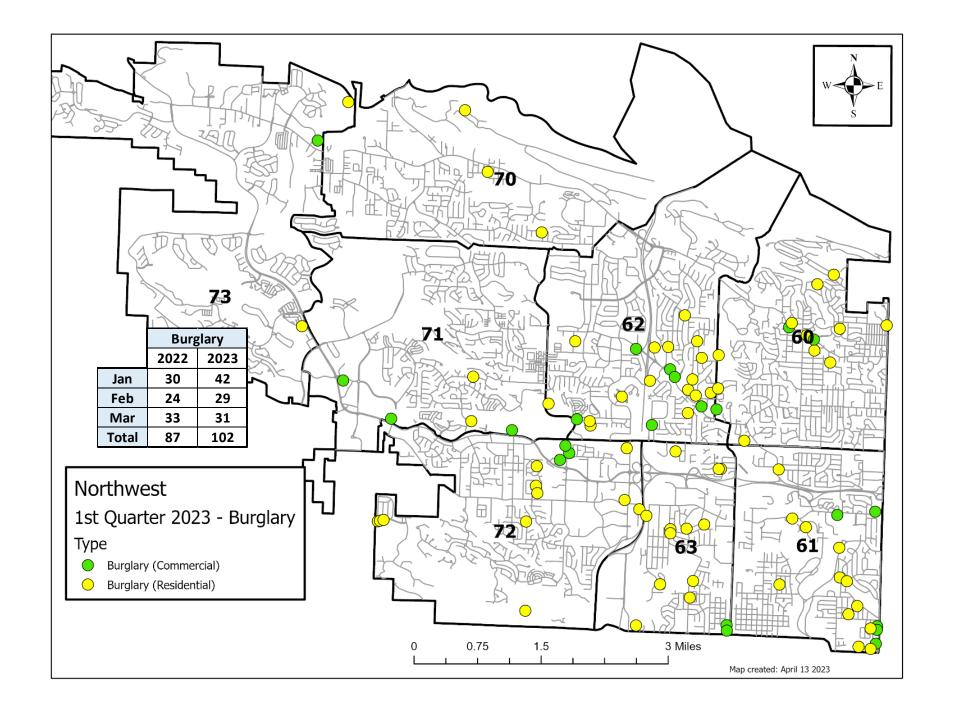
These figures are based on offenses reported to LRPD and are retrieved from the Departments Computer Aided Dispatch System and Records Management System.

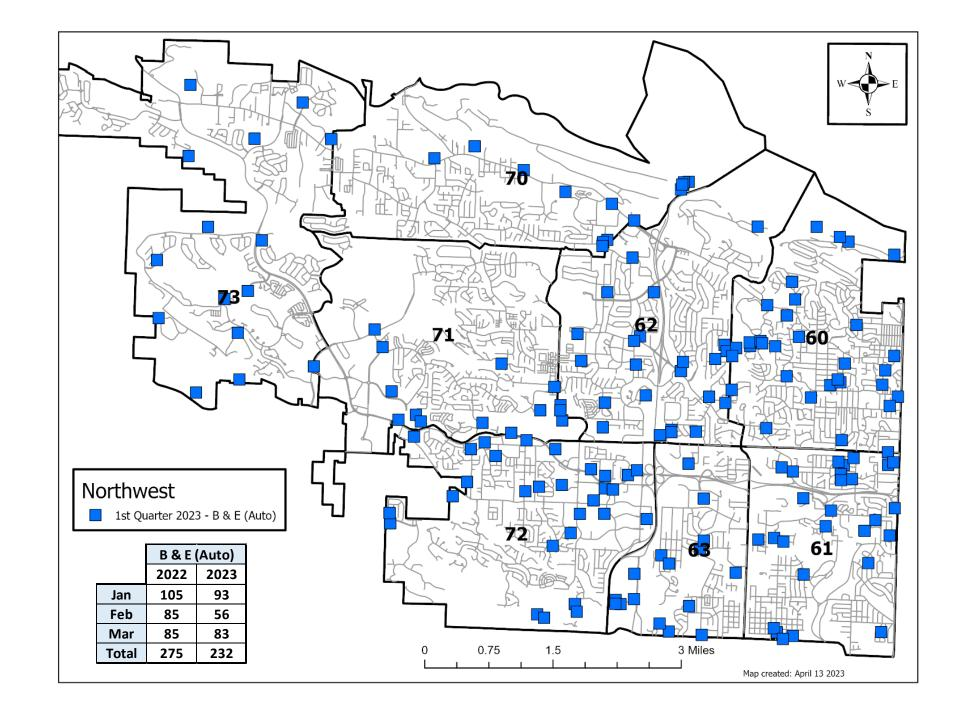


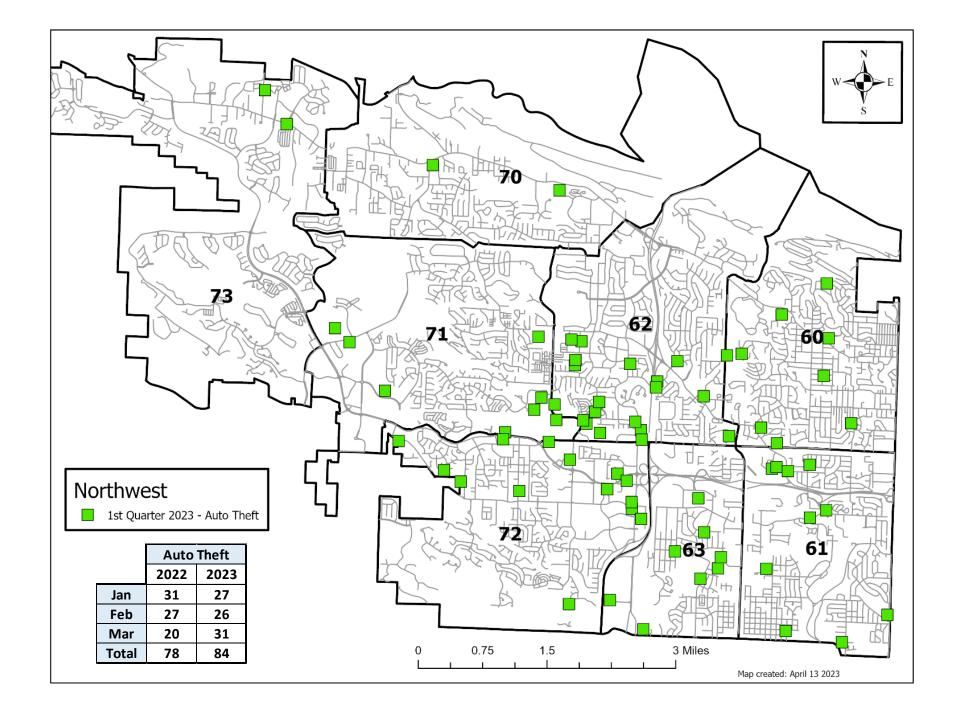














Special Assignments 1st Quarter 2023



Special			Cleared by
Assignment	Cases		Other
Clearances	Assigned	Arrests	Means
January	108	8	13
February	93	2	10
March	124	8	17
Total	325	18	40

Cases Assigned	325
Cases Cleared	58
Cases Cleared by Arrest	18
Clearance Rate	18%

These figures are based on offenses reported to LRPD and are retrieved from the Departments Computer Aided Dispatch System and Records Management System.



NW 1st Quarter Totals



	Days	3-11	Midnights	Total
Calls for Service	5308	7316	4825	17449
1st Qtr Weapons Recovered	3	3	6	12
2023 Weapons Recovered	3	3	6	12
2022 Weapons Recovered				161
Felony Charges	225	163	40	428
Misdmeanor Charges	212	353	168	733
Traffic Citations	412	228	162	802
Hazardous Violations	118	70	149	337
Hazardous Violations w/acc	173	112	3	288

These figures are based on offenses reported to LRPD and are retrieved from the Departments Computer Aided Dispatch System and Records Management System.



Officer Activity 1st Quarter 2023



RESPONSE	Total
CITIZEN CONTACT	12
SUBJECT STOP	11
TRAFFIC STOP	465
Total	488

ARRESTS	Total
FELONY	84
MISD	344
Total	428

These figures are based on offenses reported to LRPD and are retrieved from the Departments Computer Aided Dispatch System and Records Management System.







LITTLE ROCK POLICE DEPARTMENT PRESS RELEASE



LRPD Media Contact:

Mark Edwards 501-539-2865 mnedwards@littlerock.gov

NEWS RELEASE

The Little Rock Police Department now has a Telephone Reporting Unit. With the growth of our city, we have now established a phone number and email to address the growing needs of our community.

Effective immediately, citizens can also call 501-918-4397 or email TRU@littlerock.gov to report the following:

- · Auto Breaking or Entering (delayed report or single incident)
- Criminal Mischief
- · Directed Patrol Request
- · Financial Identity Fraud
- Forgery
- · Fraudulent Use of a Credit Card
- General Information
- Harassing Communications
- · Hit and Run Accident (No Injury- Private Property)
- Lost/Stolen License Plate
- Private Property Accident (No Injury)
- · Terroristic Threatening (Suspect Not Present)
- · Theft Reports, to include shoplifting incidents in which no suspect is in custody
- · Vacation Home Reports
- Lost or Missing Property
- · Reporting supplemental information to an existing report
- · Private Property damage when there is no apparent criminal intent
- · Fraudulent payment/solicitation scams (No suspect information)
- · Attempted breaking and entering of unoccupied buildings, such as: garages, sheds, vacant or foreclosed homes

If anyone has used the non-emergency number (501)371-4829 in the past, you may still use it. However, we ask that you only use it in times of non-emergency that does not apply to the above list and still may need the assistance of an officer. Again, as the needs of the City of Little Rock expand, the Little Rock Police Department is committed to implementing effective measures designed to serve the community.

ONLINE REPORTING

Now Available



Below is a list of all incident types we currently offer.


Breaking or Entering, Criminal Mischief, Forgery, Fraudulent Use of a Credit/Debit Card, Identity Theft, Information Report, Interference with Visitation, Lost Property, Mail/Package Theft, Private Property Accident, Shoplifting (Business filers only), Terroristic Threatening, Harassing Communications, and Theft

For other incidents normally referred to TRU, please continue to utilize TRU@littlenck.gov or 501-918-4397.

You can now go online and submit an official police report using our new online reporting system. Visit www.littlerock.gov/onlinereport

















Chief Heath Helton

hhelton@littlerock.gov Office Phone – (501) 371-4621

Assistant Chief Andre Dyer

adyer@littlerock.gov Office Phone – (501) 371-4621

Little Rock Police Department 615 West Markham Street Little Rock, AR 72201



Northwest Division

10001 Kanis Road, Little Rock, AR 72205



Major Jordan Neufer

Northwest Patrol Division Commander jneufer@littlerock.gov Office Phone - (501) 371 – 4513 **NW Main – (501) 918 – 3500**

Victim Services

Help Line - (501) 918 – 4357

Telephone Reporting Unit

(501) 918 – 4397 TRU@littlerock.gov

Non-Emergency

Help Line - (501) 371 – 4829

Lieutenant Aaron Simon

Northwest Patrol Division Special Assignments asimon@littlerock.gov Office Phone - (501) 918 – 3506 NWDO Main – (501) 918 - 3502

Crime Stoppers

(501) 340 - 8477

TIP Line

(Violent Crimes) (501) 371-INFO

COVID -19 Info Arkansas Dept of Health Emergency Comm. Center

1-800-651-3493

501-661-2136 (After Hours)





ANY QUESTIONS?