TAKE THE POLL



SCAN HERE

www.surveymonkey.com/r/clr4ps



SUBMIT YOUR QUESTIONS



SCAN HERE

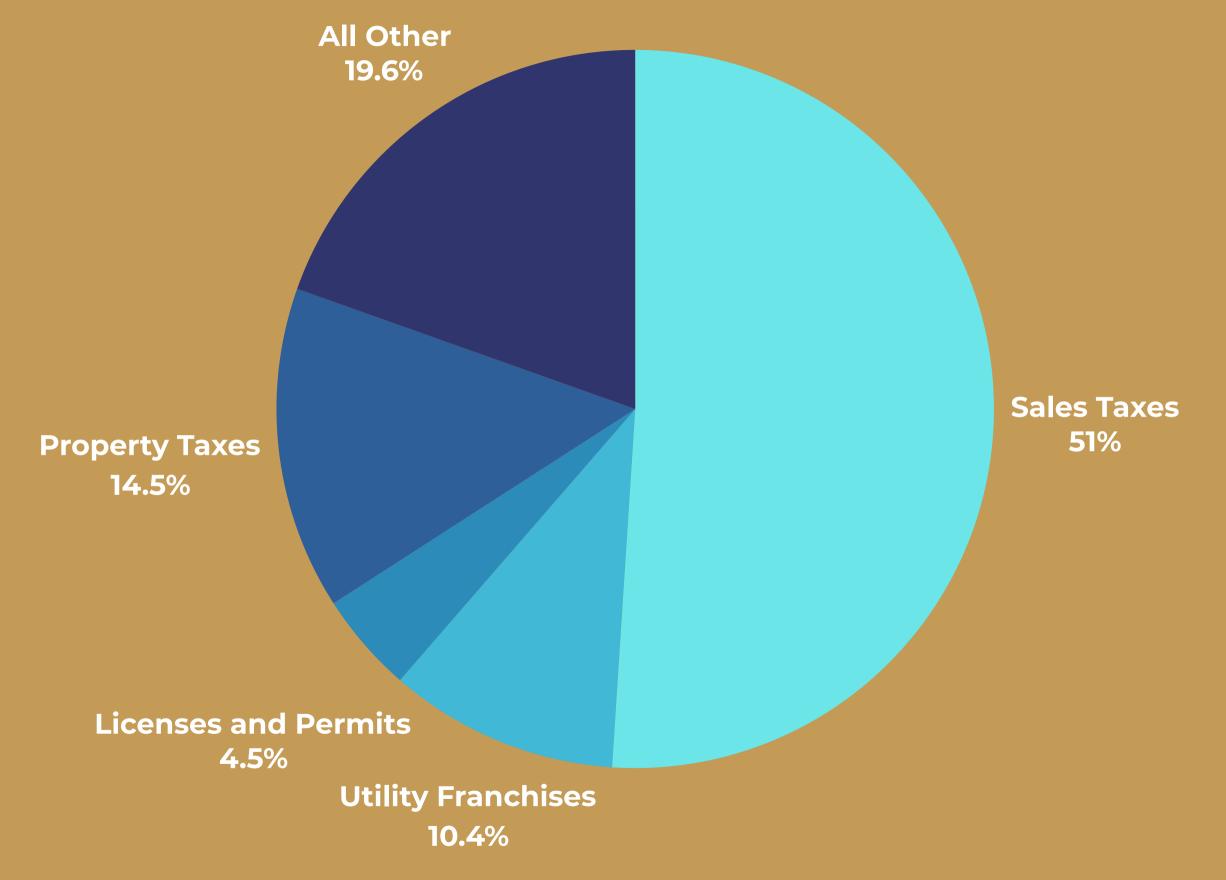
www.surveymonkey.com/r/clrtaxquestions

OVERVIEW

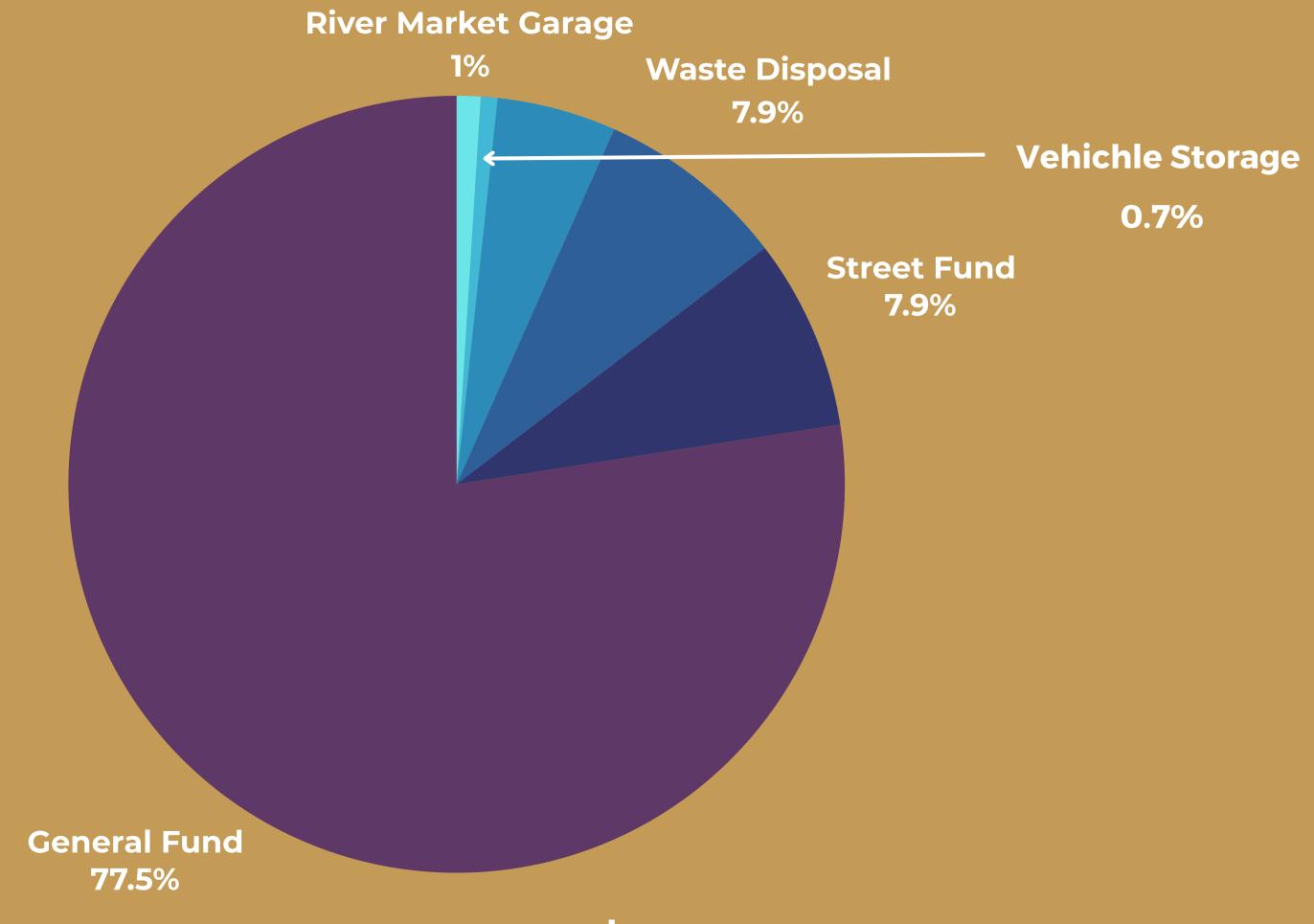
Proposal: One Cent Sales Tax Increase Estimated Revenue over 10 years: \$650+ million

Impact: historic improvements to quality of life and place that will unite, grow and TRANSFORM Little Rock

Current proposal reflects 5/8ths-percent tax for capital improvements that would "sunset," after 10 years and a permanent, 3/8th-cent tax to cover long-term maintenance and operational costs.



Sources of Revenue



Total Budget - \$330,622,668



Sales Tax Rates

Texarkana: 10.25%

Cabot: 10%

Pine Bluff: 10%

Bryant: 9.875%

Mountain Home: 9.875%

Fayetteville: 9.75%

Bentonville: 9.5%

Fort Smith: 9.5%

Hot Springs: 9.5%

North Little Rock: 9.5%

Conway: 9.125%

Little Rock: 8.625%

Jonesboro: 8.5%



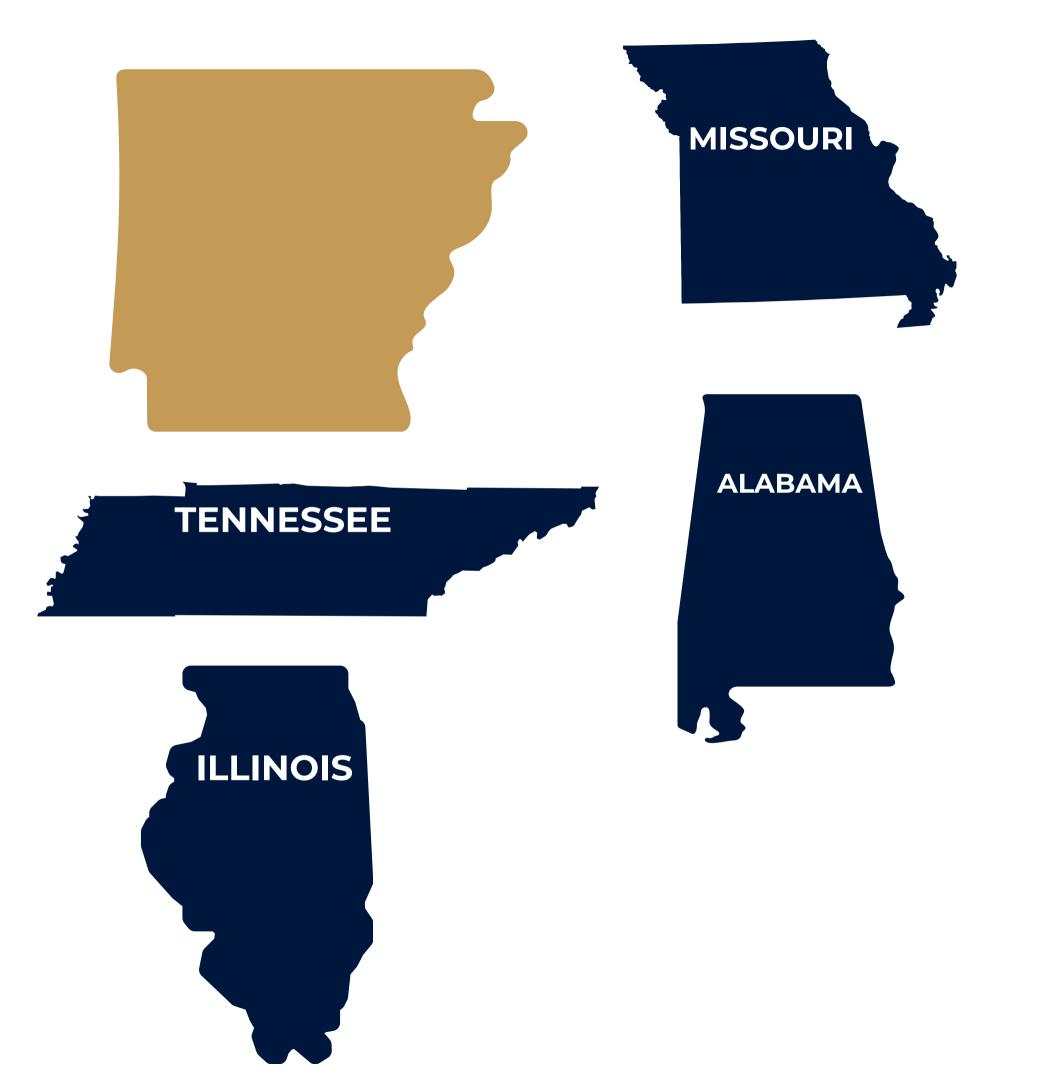
Sales Tax Rates

Little Rock Sales Tax: 8.625%

• State: 6.5%

• County: 1.0 %

• City: 1.125%



Sales Tax Rates

Chicago, IL: 10.25%

Birmingham, AL 10.0%

Memphis, TN: 9.75%

St. Louis, MO: 9.68%

Chattanooga, TN: 9.25%

Nashville, TN: 9.25%

Huntsville, AL: 9.0 %

Little Rock, AR: 8.625%

OUR CITY OUR PROGRESS

Results despite limited resources



FOUR PILLARS

Proposed expenditures and allocations



PUBLIC SAFETY

- Fleet
- Technology
- 911 Emergency Communitaon



PUBLIC INFRASTRUCTURE

- Drainage
- Sidewalks
- Resurfaced roads



PARKS & RECREATION

- Sports Complexes
- Enhanced green space
- Trails
- Golf Courses
- Senior amenities
- Community Centers



- Expansion
- Generate revenue

Investment in the 4 Pillars results in ELEVATED PROGRESS




BE A PART OF

RESULTS IN THE ROCK

PUBLIC SAFETY

Little Rock Police Department



Sales Tax Project List

Capital vs. Operating Snapshot of Proposed Projects

	Description	Status	lı	Capital nvestment	Estimated Total Estimated Operating Expense Investment Increase 1st 10 years			Av	Estimated verage Annual Ongoing Allocation	
	Public Safety:								_	
1	WLR Fire Station Operations	Ongoing			\$	8,000,000	\$ 8,000,000		Ş	800,000
2	Public Safety - Community Oriented Policing and Mental	Ongoing			\$	15,000,000	\$ 15,000,000		\$	1,500,000
	Health Response Teams									
3	Public Safety Technology, Real-Time Crime Center & Field	Ongoing			\$	30,000,000	\$ 30,000,000		\$	3,000,000
	Operations									
4	Public Safety and Code Enforcement Vehicle and Apparatus	Ongoing			\$	37,250,000	\$ 37,250,000		\$	3,725,000
	Replacement Including EVs									
5	Fire Station Renovation Fund	New			\$	5,000,000	\$ 5,000,000		\$	500,000
6	Code Enforcement	New			\$	5,000,000	\$ 5,000,000		\$	500,000
7	Public Safety Total		\$	-	\$	100,250,000	\$ 100,250,000	15%	\$	10,025,000
8	Homelessness	New	\$	-	\$	20,000,000	\$ 20,000,000	3%	\$	2,000,000
9	Affordable Housing	New	\$	10,000,000	\$	-	\$ 10,000,000	2%	\$	-

PUBLIC SAFETY

Little Rock Fire Department




Sales Tax Project List

Capital vs. Operating
Snapshot of Proposed Projects

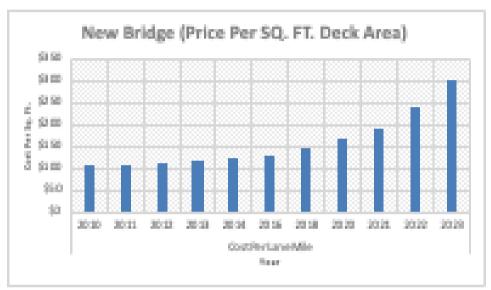
	Description	Status	Capital Investment					tal Estimated Investment 1st 10 years		Estimated Average Annual Ongoing Allocation	
1	Public Safety: WLR Fire Station Operations	Ongoing			\$	8,000,000	\$ 8,000,000		\$	800,000	
	Public Safety - Community Oriented Policing and Mental Health Response Teams	Ongoing			\$	15,000,000	\$ 15,000,000		\$	1,500,000	
3	Public Safety Technology, Real-Time Crime Center & Field Operations	Ongoing			\$	30,000,000	\$ 30,000,000		\$	3,000,000	
4	Public Safety and Code Enforcement Vehicle and Apparatus Replacement Including EVs	Ongoing			\$	37,250,000	\$ 37,250,000		\$	3,725,000	
5	Fire Station Renovation Fund	New			\$	5,000,000	\$ 5,000,000		\$	500,000	
6	Code Enforcement	New			\$	5,000,000	\$ 5,000,000		\$	500,000	
7	Public Safety Total		\$	-	\$	100,250,000	\$ 100,250,000	15%	\$	10,025,000	
8	Homelessness	New	\$	-	\$	20,000,000	\$ 20,000,000	3%	\$	2,000,000	
9	Affordable Housing	New	\$	10,000,000	\$	-	\$ 10,000,000	2%	\$	-	

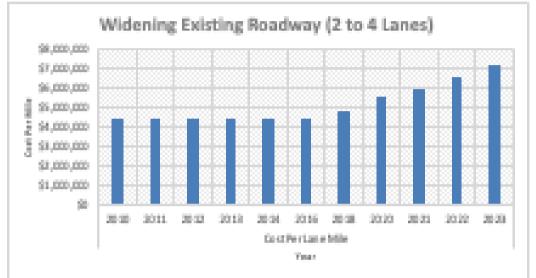
PUBLIC INFRASTRUCTURE

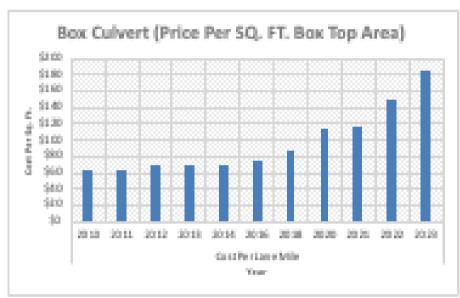
Capital Improvements with Public Works

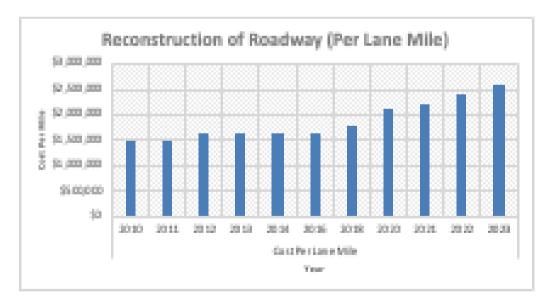


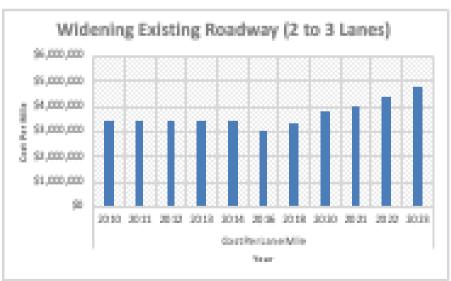
CONSTRUCTION COSTS 2010 - 2023

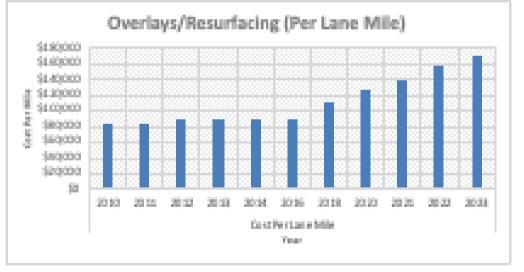












AVERAGE INCREASE IN ROADWAY CONSTRUCTION COSTS IN ARKANSAS FROM 2010 TO 2023 = 109%

Public Infrastructure:						
28 Strategic Infrastructure Improvements	Ongoing	\$ 80,000,000		\$ 80,000,000		\$ -
29 Targeted Community Development Infrastructure	Ongoing	\$ 5,000,000		\$ 5,000,000		\$ -
30 Street Resurfacing, Sidewalks, and Infrastructure	Ongoing		\$ 40,000,000	\$ 40,000,000		\$ 4,000,000
31 Sustainable Infrastructure	New	\$ 1,000,000		\$ 1,000,000		\$ -
32 Public Infrastructure Total		\$ 86,000,000	\$ 40,000,000	\$ 126,000,000	19%	\$ 4,000,000

PARKS & RECREATION



	Parks and Quality of Life:						
10	General Park Improvements & Maintenance	Ongoing	\$ 16,500,000	\$ 12,500,000	\$ 29,000,000		\$ 1,250,000
11	General Trail Improvements & Maintenance	Ongoing	\$ 5,000,000	\$ 3,500,000	\$ 8,500,000		\$ 350,000
12	Hindman Park (Improvements focused on Outdoor Recreation) - Southwest Little Rock	New	\$ 14,000,000	\$ 1,000,000	\$ 15,000,000		\$ 100,000
13	War Memorial Park (Central Destination Park)	New	\$ 14,000,000	\$ 1,000,000	\$ 15,000,000		\$ 100,000
14	Indoor Sports Complex (10 Multi-Purpose Courts) - Downtown Little Rock	New	\$ 60,000,000	\$ 4,000,000	\$ 64,000,000		\$ 400,000
15	Outdoor Sports Complex (Multi-Purpose Fields) - West Little Rock	New	\$ 60,000,000	\$ 4,000,000	\$ 64,000,000		\$ 400,000
16	West Central Complex / Outdoor Pool	New	\$ 8,000,000	\$ 2,000,000	\$ 10,000,000		\$ 200,000
17	Senior Center and Pickleball	New	\$ 3,000,000	\$ 2,000,000	\$ 5,000,000		\$ 200,000
18	Murray/Rebsamen Park Soccer	New	\$ 1,500,000		\$ 1,500,000		\$ -
19	Jim Dailey Fitness and Aquatics Center	Ongoing	\$ 3,000,000	\$ 1,000,000	\$ 4,000,000		\$ 100,000
20	15 Acre Park - Downtown	New	\$ 10,000,000		\$ 10,000,000		\$ -
21	1st Tee Golf Expansion and Rebranding	New	\$ 3,000,000	\$ 1,250,000	\$ 4,250,000		\$ 125,000
22	Rebsamen Golf Pro Shop and Renovations	New	\$ 10,000,000	\$ 4,000,000	\$ 14,000,000		\$ 400,000
23	Community Center Investment	Ongoing	\$ 8,000,000	\$ 2,000,000	\$ 10,000,000		\$ 200,000
24	Rebsamen Tennis Center Indoor Complex	New	\$ 8,000,000	\$ 1,500,000	\$ 9,500,000		\$ 150,000
25	Zoo Master Plan Implementation	New	\$ 30,000,000		\$ 30,000,000		\$ -
26	Zoo Net Operations Increase	Ongoing		\$ 10,000,000	\$ 10,000,000		\$ 1,000,000
27	Parks and Quality of Life Total		\$ 254,000,000	\$ 49,750,000	\$ 303,750,000	47%	\$ 4,975,000

LITTLE ROCK ZOO



LITTLE ROCK ZOO

Master Plan Implementation

- Update/Upgrade Outdated Facilities
- Improve Back of the House Inefficiencies
- Tourism Economic Impact



PORT & ECONOMIC DEVELOPMENT



Port Expansion and Economic Development:						
33 Economic Development Impact Fund	New	\$ 22,000,000		\$ 22,000,000		\$ -
4 Little Rock Port Infrastructure and Expansion	New	\$ 8,000,000		\$ 8,000,000		\$ -
5 Port Expansion and Economic Development Total		\$ 30,000,000	\$ -	\$ 30,000,000	5%	\$ -
16 Information Technology	Ongoing		\$ 12,250,000	\$ 12,250,000	2%	\$ 1,225,000

DISCUSSION

BE A PART OF

RESULTS IN THE ROCK

SUBMIT YOUR QUESTIONS



SCAN HERE

www.surveymonkey.com/r/clrtaxquestions

COMPLETE THE SURVEY

BE A PART OF

RESULTS IN THE ROCK



www.surveymonkey.com/r/clrtaxfollowup

SCAN HERE



THANK YOU